# SCAAT: Improving Neural Network Interpretability via Saliency Constrained Adaptive Adversarial Training

Rui Xu\*1 xurui@stu.pku.edu.cn Wenkang Qin\*1

ginwk@stu.pku.edu.cn Peixiang Huang<sup>1,3</sup>

Yuangpx@stu.pku.edu.cn

Hao Wang<sup>2</sup>

wanghao@nifdc.org.cn

in Luo<sup>†1</sup>

- <sup>1</sup> College of Engineering Peking University Beijing, China
- <sup>2</sup> National Institutes for Food and Drug Control Beijing, China
- <sup>3</sup> Beijing Institute of Collaborative Innovation Beijing, China

#### Abstract

Deep No understand to illustrating to important fe Saliency Co such DNN i saliency may and more far Deep Neural Networks (DNNs) are expected to provide explanation for users to understand their black-box predictions. Saliency map is a common form of explanation illustrating the heatmap of feature attributions, but it suffers from noise in distinguishing important features. In this paper, we propose a model-agnostic learning method called Saliency Constrained Adaptive Adversarial Training (SCAAT) to improve the quality of such DNN interpretability. By constructing adversarial samples under the guidance of saliency map, SCAAT effectively eliminates most noise and makes saliency maps sparser and more faithful without any modification to the model architecture. We apply SCAAT to multiple DNNs and evaluate the quality of the generated saliency maps on various natural and pathological image datasets. Evaluations on different domains and metrics show that SCAAT significantly improves the interpretability of DNNs by providing more faithful saliency maps without sacrificing their predictive power.

#### Introduction 1

With the fast development of deep neural networks, model interpretability has become an essential part of building reliable and robust models in critical application domains such as pathological diagnosis [123, 223, 553, 566], drug discovery [542], cross-modal reasoning [523] and autonomous driving [ ...].

Saliency methods are techniques used to analyze the contribution of input features to model predictions. In image classification, these methods can generate a heatmap, called

<sup>© 2023.</sup> The copyright of this document resides with its authors.

It may be distributed unchanged freely in print or electronic forms.

<sup>\*</sup>These authors contributed equally to this work.

<sup>&</sup>lt;sup>†</sup>Corresponding author.

a saliency map [16], to highlight the most crucial input regions for a model's prediction. Techniques such as SmoothGrad [12], Integrated Gradient [123], CAM [51], LRP [13], and DeepLIFT [124] are commonly used for interpreting model predictions and understanding the decision-making process of complex models.

By analyzing saliency maps, it is possible to quantitatively determine which input regions are the most relevant to the classification result and which are not, thus to understand the decision-making process of a model. The sparsity of the saliency map is crucial, as it helps to identify the key regions without being overwhelmed by random noise. In addition to sparsity, the faithfulness of a saliency map is a measure of how accurately it reflects the salient features of the inputs, imposing additional requirements on the saliency map generation process.

Traditional learning methods, which focus on task-related objectives and prediction performance, may have limitations in interpretability. Due to the lack of constraints on the sparsity of the model's attention, a model may be sensitive to many irrelevant features, resulting in a lot of noises in the saliency map, which impacts the interpretability of the model predictions.

In this paper, we propose a novel model-agnostic learning method called Saliency Constrained Adaptive Adversarial Training (SCAAT) which actively introduces saliency constraint to the model training process to improve the sparsity and faithfulness of the saliency maps. Our method is distinct from general adversarial training approaches as it can adaptively select critical features from saliency maps and keep them unperturbed, thereby preserving model discrimination power on clean samples and meanwhile improving the faithfulness of the saliency maps.

The contributions of our work can be summarized as follows:

- We propose a novel model-agnostic adaptive adversarial training framework which
  improves the interpretability of deep neural networks without changing the networks,
  and thus it can be generalized to various models and domains.
- We develop an adaptive perturbation searching method with an adversarial objective function which can balance the optimization between the learning performance and the resilience against perturbations on irrelevant features.
- To our best knowledge, this is the first work that introduces adversarial training with saliency constraints to improve neural network interpretability. Experiments on both natural and pathological image datasets show that our SCAAT outperforms the state-of-the-art interpretability approaches in measures of saliency map sparsity and faithfulness, while barely sacrificing the predictive performance of the models.

## 2 Related Work

Interpretability Interpretability research is critical to deep learning and is growing rapidly. Related work can be divided into three lines. The first line is about post-hoc explanation methods. Some gradient-based methods try to compute backpropagation for a modified gradient function, like [5, 27, 27, 27, 27]. And others [57, 29, 53, 59], called perturbation-based methods, trying to perturb areas of the input and measure how much this changes the model output. The second line is about measure the reliability of interpretability methods [10, 21, 23, 21, 23, 21], 53, 21]. Other methods like [6, 11, 12], 53, 53] modifying neural architectures

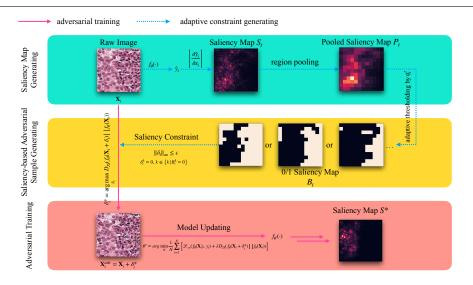


Figure 1: **An overview of our proposed SCAAT.** For each sample, we generate the region-averaged gradient-based saliency map whose resolution is same as the input image, then we select the regions to be perturbed in the adversarial training based on the proportion  $q_i$ . Then we involve the saliency constraints (i.e. high saliency pixels will not be perturbed) in adversarial sample generation and get the optimal adversarial sample using PGD-k [25]. We further update model to improve its robustness to perturbations on those low-saliency features and adjust  $q_i$  to get more suitable feature perturbing proportion for each instance.

for better interpretability. Related to our work, [, Z, EX] incorporate explanations into the learning process.

Adversarial training Adversarial samples are perturbed samples that are usually generated by adding small perturbations to the original samples that may mislead the neural network to make erroneous predictions [51]. There are many popular methods to generate adversarial perturbations such as FGSM [51], PGD [52], DeepFool [51], FreeAT [52] and YOPO [51]. Based on these methods of adversarial sample generating, adversarial training has been widely used to make model robust to adversarial attacks [51], 52, 51]. Different from those works that focus on improving the model robustness to adversarial attacks, our work aims to desensitize the model to perturbations *on the irrelevant features only*.

Input level perturbation Input level perturbation during training has been previously explored. But most of these works try to improve performance or robustness rather than interpretability. [15, 24, 25, 56] use attention maps to improve segmentation performance. And [53] use attention maps for training to improve performance of classfication. [2] improve the robustness and performance for convolutional neural networks. Related to our work, [21] is the first work we know of improving model interpretability through input level perturbation in a self-supervised learning manner. Their work developed a pattern-fixed and interpretability-related regularization term under the guidance of saliency map, which differs

from our method of generating adversarial samples systematically and adaptively to improve the model interpretability. Furthermore, our method significantly outperforms that of [21] for both model interpretability and classification performance.

## 3 Method

### 3.1 Notation

First, let  $\mathcal{D} = \{(\mathbf{X}_i, y_i)\}_{i=1}^N$  denote the samples in training dataset, and each sample  $\mathbf{X}_i = [x_1, ..., x_n] \in \mathbb{R}^n$  has n features. In the classification task, the label can be formulated as  $y_i \in \{1, 2, ..., N_c\}$ , where  $N_c$  denotes the class number. The neural network  $f_\theta$  with learnable parameters  $\theta$  takes  $\mathbf{x} = \mathbf{X}_i \in \mathbb{R}^n$  as input, and  $f_\theta(\mathbf{x}) : \mathbb{R}^n \longrightarrow \mathbb{R}^{N_c}$  denotes that the network predicts the score of  $N_c$  classes. The supervised learning objective is minimizing the crossentropy loss  $\mathcal{L}_{ce}$  between labels and predictions, which can be formulated as follows:

$$\min_{\theta} \frac{1}{N} \sum_{i=1}^{N} \mathcal{L}_{ce}(f_{\theta}(\mathbf{X}_i), y_i)$$
 (1)

Assume that the model takes  $\mathbf{x} = \mathbf{X}_i$  as input with a classification label  $y = y_i$ , the gradient of the confidence of class y with respect to  $\mathbf{x}$  is given by  $\nabla_{\mathbf{x}} f_{\theta}(\mathbf{x}) |_{y} = \{g_1, ..., g_n\} \in \mathbb{R}^n$ . Let  $GSmap(f_{\theta}, \mathbf{x}, y)$  denote the absolute gradient-based saliency map  $\{|g_1|, ..., |g_n|\}$  for sample  $\mathbf{x}$  of model  $f_{\theta}$ .

Let *S* be a set of *s* real numbers  $\{a_1,...,a_s\}$ , Lowest(S,q) outputs a set consisted of the indexes of those elements whose value is less than the bottom *q*-quantile value in the input set *S*, *i.e.*  $Lowest(S,q) = \{i \mid a_i < Quantile(S,q)\}$ 

For standard adversarial training methods [ $\blacksquare$ ], the most critical step is to find adversarial perturbation  $\delta_i$  which can maximally confuse the model when being added to the clean sample  $\mathbf{X}_i$ , and the cross-entropy loss  $\mathcal{L}_{ce}$  is often used as a measure of confusion. The objective of perturbation searching under an  $\varepsilon$ -ball constraint can be formulated as follows:

$$\max_{\|\boldsymbol{\delta}_i\|_{\infty} \le \varepsilon} \frac{1}{N} \sum_{i=1}^{N} \mathcal{L}_{ce}(f_{\theta}(\mathbf{X}_i + \boldsymbol{\delta}_i), y_i)$$
 (2)

Given two probability distributions P and Q on probability space  $\mathcal{X}$ , the Kullback-Leibler (KL) divergence [23] from P to Q is defined as follows:

$$D_{KL}(P \mid\mid Q) = \sum_{x \in \mathcal{X}} P(x) \cdot log_2\left(\frac{P(x)}{Q(x)}\right)$$
 (3)

The Jensen–Shannon (JS) divergence [ $\mathbb{Z}$ ]  $D_{JS}$  is the symmetrical form of  $D_{KL}$ :

$$D_{JS}(P \mid\mid Q) = \frac{1}{2}D_{KL}(P \mid\mid Q) + \frac{1}{2}D_{KL}(Q \mid\mid P)$$
 (4)

## 3.2 Saliency Constrained Adaptive Adversarial Training

To improve the sparsity and faithfulness of saliency map, the noise on irrelevant features in the saliency map must be eliminated [22]. In other words, the model prediction should be robust to the small perturbations on irrelevant features while being sensitive to critical

features, which makes the saliency map clearly indicate those features that are essential in model's prediction process. We developed a novel adversarial-based learning objective to solve this problem.

First, we search for an optimal perturbation term  $\delta_i^* \in \mathbb{R}^n$  for each sample  $\mathbf{X}_i$  in the training set which maximizes the JS divergence [26]  $D_{JS}$  between  $f_{\theta}(\mathbf{X}_i + \delta_i^*)$  and  $f_{\theta}(\mathbf{X}_i)$ :

$$\delta_i^* = \underset{\delta_i}{\arg\max} D_{JS}(f_{\theta}(\mathbf{X}_i + \delta_i) || f_{\theta}(\mathbf{X}_i))$$
 (5)

Like standard adversarial training methods [ $\blacksquare$ ], the feasible perturbation  $\delta_i$  is restricted to a small region controlled by  $\varepsilon$  since arbitrary perturbations may harm the model performance on clean samples. Additionally, we involve sample-specific saliency constraint for  $\delta_i$  to prevent those features with high saliency values from being perturbed, thus the saliency map will be sparser and more faithful. The constraint for  $\delta_i$  is formulated as follows:

$$\|\delta_i\|_{\infty} \leq \varepsilon$$
 (6)

and

$$\delta_i^k = 0, \ k \notin Lowest(Smap(f_\theta, \mathbf{X}_i, y_i), \ q_i)$$
 (7)

For each sample  $X_i$ , the value of  $q_i$  determines what proportion of features in  $X_i$  will be perturbed, and it can be adjusted adaptively during the training process with an initialization value  $q_0 \in [0,1]$ . The maximization problem above can be effectively solved by the PGD-k algorithm [23].

The complete learning objective for our saliency constrained adversarial training is:

$$\min_{\theta} \frac{1}{N} \sum_{i=1}^{N} \left[ \mathcal{L}_{ce}(f_{\theta}(\mathbf{X}_{i}), y_{i}) + \lambda D_{JS}(f_{\theta}(\mathbf{X}_{i} + \delta_{i}^{*}) || f_{\theta}(\mathbf{X}_{i})) \right]$$
(8)

where the  $\delta_i^*$  is the optimal solution of the problem defined in formulation 5, and  $\lambda$  is a hyper-parameter to balance the supervised loss and the divergence loss.

## 3.3 Adaptive Feature Perturbation Proportion

Intuitively, the ratio of irrelevant features varies across samples. For example, an image that is mostly background should have more irrelevant features than a dense one, which deserves more aggressive perturbing strategy (i.e. perturbing more low-saliency regions). In this sense, perturbing irrelevant features with fixed proportion for the whole dataset is sub-optimal while determining the suitable proportion for each training sample is more reasonable.

Our method optimizes perturbing proportion for each instance by adaptively adjusting the proportion  $q_i$  for each sample  $\mathbf{X}_i$  during training process. Before model training, the values of  $\{q_i\}_{i=1}^N$  are initialized to the same empirically selected value  $q_0 \in [0,1]$ , and will not be adjusted in the warm-up period. After that, we reduce  $q_i$  by a step of  $\gamma$  if the adversarial sample  $\mathbf{X}_{adv}$  generated under the constraint of  $q_i$  is misclassified by the model and vice versa. We believe that if small perturbations applied to  $q_i$ -proportion regions has crossed the model's decision boundary and mislead the model to a wrong prediction, then the proportion should be reduced to protect model's discrimination power.

Our training method is shown in Algorithm 1, and the details about how we update  $q_i$  are in Algorithm 2.

```
Algorithm 1 Saliency constrained adaptive adversarial training.
```

```
Rquire: N_{iter}: Total training iterations
Rquire: PGD_k(f_{\theta}, \mathbf{X}_i, y_i, \varepsilon, IrreFeats_i): The k-step PGD function [22] to generate optimal
adversarial perturbation \delta_i^* in the constrained \varepsilon-ball, guaranteeing \delta_i^k = 0, k \notin IrreFeats_i
Rquire: Feature perturbation proportions for each training sample: q = \{q_i\}_1^N initialized
by q_0 \in [0,1]
for iter = 1 to N_{iter} do
   Sample a batch \{(\mathbf{X}_i, y_i)\}_{i=1}^{N_{batch}} from the training set \mathcal{D}
   for i = 1 to N_{batch} do
       Generate saliency map
       S_i = GSmap(f_{\theta}, \mathbf{X}_i, y_i)
       Select irrelevant features
       IrreFeats_i = Lowest(S_i, q_i)
       Generate adversarial samples
       \mathbf{X}_{i}^{adv} = \mathbf{X}_{i} + PGD_{k}(f_{\theta}, \mathbf{X}_{i}, y_{i}, \varepsilon, IrreFeats_{i})
       Compute the loss terms
       L_i^{cls} = \mathcal{L}_{ce}(f_{\theta}(\mathbf{X}_i), y_i)
       L_i^{adv} = D_{JS}(f_{\theta}(\mathbf{X}_i^{adv}) || f_{\theta}(\mathbf{X}_i))
       Update q_i using Algorithm 2
   end for
   Update the model parameters
   \theta' = arg \min_{\theta} \frac{1}{N^{batch}} \sum_{i=1}^{N^{batch}} \left( L_i^{cls} + \lambda L_i^{adv} \right)
end for
```

## 4 Experiments

### 4.1 Datasets

To demonstrate our method can improve model interpretability across domains, we conduct experiments on the PCAM [ $\square$ ], CIFAR-10 [ $\square$ ] and ImageNet-1k [ $\square$ ] dataset. PCAM [ $\square$ ] is a dataset of pathological images which consists of 327680 color images (96 × 96 px) extracted from histopathologic scans of lymph node sections and has been generally used in the domain of computational pathology.

For each dataset, we train the model by SCAAT on ResNet-18 [ and VGG-16 then compare model interpretability and performance for regular training, previous method proposed by Ismail *et al.* [ and our SCAAT.

## 4.2 Quality Evaluation for Saliency Map

**Sparsity** Generally, a saliency map consists of pixel-wise scores that indicate relevant pixels for model decision. Good saliency maps should highlight relevant regions only, while sub-optimal saliency maps may have much noise and lack of sparsity. We select two metrics to evaluate the sparsity of a saliency map. One is entropy, and the other is compressed saliency map size in Kbyte. **Faithfulness** Faithfulness is a measure that quantifies the extent to which the regions highlighted by a saliency map align with the true important regions for the given prediction. Compared with sparsity, faithfulness is a more comprehensive and important

#### **Algorithm 2** q updating algorithm

```
Rquire: i: Index of sample, iter: Iteration index; N^{warm-up}: Warm-up iterations; Rquire: q_{max}, q_{min}: Boundary values for q; \gamma: Discretization for q searching. if iter \leq N^{warm-up} then
Set q_i' = q_i
else if f_{\theta}(X_i^{adv}) predicts as y_i then
Set q_i' = q_i + \gamma
else
Set q_i' = q_i - \gamma
end if
Set q_i'' = \min(\max(q_i', q_{min}), q_{max})
return q_i''
```

evaluation metric, because sparsity only evaluates the noise level of the saliency map, without considering how accurately the highlighted regions in the saliency map match the critical regions.

By following [59, 51], we use AOPC to evaluate the saliency map faithfulness. Given a saliency map of a test sample, we iteratively perturb the regions (i.e. substitute them with random pixels) in the ascending order of region's saliency score and feed model with these perturbed samples to get the prediction scores, thus we get a curve of prediction score *decay* versus feature perturbation steps. This curve is called LeRF perturbation curve [51], where LeRF is short for Least Relevant First. In this sense, we compute the average of this curve which is denoted as AOPC<sub>lerf</sub>, and the lower value means a less noisy and more faithful saliency map.

Opposite to AOPC<sub>lerf</sub>, the method perturbing those regions with high saliency score first is called MoRF (i.e. Most Relevant First), and we combine these two metrics to a more comprehensive metric called relative AOPC [EQ] (i.e.  $AOPC_{rel} = AOPC_{morf} / AOPC_{lerf}$ ) to get better estimation of faithfulness for a saliency map.

During evaluation, we perturb a significant part of each test image (20% regions) in 20 perturbation steps, and each perturbation step is repeated for 5 times.

## 4.3 Main Results

We evaluate the model performance and the quality of our model's saliency map generated by different saliency methods and compare them with that of the baseline and of [21]. Table 1 shows the comparison of saliency map quality with the baseline and the model proposed by Ismail *et al.* [21]. For all of the listed saliency methods and evaluation metrics, our SCAAT beats baseline and Ismail *et al.* [21] under multiple evaluation metrics for both natural and pathological images. For example, on the ImageNet-1k [3] dataset, the AOPC<sub>lerf</sub> of gradient-based saliency map is decreased from  $8.52 \times 10^{-2}$  of baseline and  $4.21 \times 10^{-2}$  of [21] to  $9.8 \times 10^{-4}$ , which is reduced over one order of magnitude. Figure 2(a) shows the saliency map entropy distribution of our model and the baseline for all test samples. Figure 2(b) shows the comparison between the perturbation curves. Specifically, when we perturbs 20% low-saliency features of the input samples in ImageNet-1k [3], the average prediction score decay of baseline model is at the level of  $10^{-2}$  while  $10^{-4}$  for our SCAAT.

In addition to model interpretability, Table 2 compares the performance and interpretability

Table 1: **Evaluation results of saliency map sparsity and faithfulness metrics.** ( $\uparrow$ ) indicates higher numbers are better, while ( $\downarrow$ ) indicates lower numbers are better. We compare our model interpretability with regular trained model (i.e Rgl.) and the model trained with the method proposed by Ismail *et al.* [ $\square$ ] under different saliency visualization methods. Here the AOPC<sub>lerf</sub> indicates how sensitive the model is to irrelevant features while AOPC<sub>rel</sub> is a comprehensive metric for saliency map faithfulness and should be mainly focused. All models are ResNet-18 and the 'C', 'P' and 'I' in the left column stand for the CIFAR-10, PCAM and ImageNet-1k dataset respectively.

	Madria	Vallina Grad			Smooth Grad			Integrated Grad		
	Metric	Rgl.	Ismail	Ours	Rgl.	Ismail	Ours	Rgl.	Ismail	Ours
С	Sal. Entropy ↓	5.89	5.60	4.69	5.86	5.69	4.71	5.56	5.40	4.34
	Sal. Size (Kbyte) ↓	3.30	2.93	1.95	3.14	2.91	1.92	2.84	2.63	1.80
	$AOPC_{lerf} \downarrow (10^{-3})$	220	14.6	0.18	180	11.7	0.32	220	38.4	0.36
	AOPC <sub>rel</sub> ↑	2.18	17.1	960	2.72	22.2	917	2.18	6.25	801
P	Sal. Entropy ↓	5.61	5.30	4.56	5.60	5.43	4.54	4.93	4.72	4.43
	Sal. Size (Kbyte) ↓	2.48	2.34	1.61	2.45	2.33	1.61	2.23	2.04	1.52
	$AOPC_{lerf} \downarrow (10^{-3})$	3.20	6.25	0.23	2.89	6.29	0.23	8.94	7.65	0.21
	AOPC <sub>rel</sub> ↑	78.1	38.4	1030	90.0	38.1	982	24.6	28.8	938
I	Sal. Entropy ↓	5.49	5.21	4.45	5.12	5.01	4.23	4.98	4.85	4.15
	Sal. Size (Kbyte) ↓	13.2	11.9	7.12	12.9	12.7	6.94	12.8	12.4	6.80
	$AOPC_{lerf} \downarrow (10^{-3})$	85.2	42.1	0.98	72.5	56.9	0.93	43.2	21.8	1.21
	AOPC <sub>rel</sub> ↑	3.84	5.13	321	4.66	6.56	346	4.21	7.93	305

with our method and others. Our method with adaptive q achieves comparable performance to the baseline model and higher than  $[\ \ \ \ \ ]$  with a significant margin. Specifically, our method performs even better than the baseline model on discrimination power for pathological images.

Figure 3(a) visualizes the saliency map of the ResNet-18 [  $\square$  ] model trained by SCAAT and baseline method on both PCAM [  $\square$  ] and ImageNet-1k [  $\square$  ] dataset. Obviously our method enhances the model's sensitivity to critical features while suppressing the noise on irrelevant features, so the saliency map looks more sparse and accurately indicates the critical features. Figure 3(b) shows the representative training samples in PCAM [  $\square$  ] of different q which are adjusted during the process of our adaptive adversarial training. Obviously the images with more uncritical regions will be assigned larger q values adaptively in the training process, which means we can perturb more their irrelevant features to get cleaner saliency map without making the model misclassify them.

Adaptive adversarial training is the core module of SCAAT to improve the model's interpretability. Thus we did a lot of experiments for the adaptive q-selecting algorithm, the loss function of divergence, and the searching radius for perturbations. These detailed results are shown in the supplementary materials.

## 4.4 Training Efficiency

The extra training cost for our SCAAT mainly comes from adversarial sample generation, which just requires several back-propagation steps and depends on the searching algorithm. The default step is set to 4 in our work, which makes the training time about  $2.5 \times$  longer than regular training. Additionally, FGSM[ $\square$ 3] fast searching requires only one extra gradient step,

Table 2: **Performance comparison.** We test the performance of baseline methods and ours under fixed or adaptive saliency constraint. The metric of performance is top-1 ACC for CIFAR-10 [ $\square$ ] and ImageNet-1k [ $\square$ ] while AUC for PCAM [ $\square$ ], and Intp. indicates the AOPC<sub>rel</sub> of gradient-based saliency map. The models trained by our method have comparable performance with baseline while the interpretability is significantly improved.

Detecat	Method	ResN	et-18	VGG-16		
Dataset	Method	Perf.	Intp.	Perf.	Intp.	
	Regular	0.910	2.18	0.904	2.35	
CIFAR-10	Ismail	0.892	17.1	0.889	15.2	
CIFAR-10	Ours (fixed $q$ )	0.890	871	0.893	896	
	Ours (adpt. q)	0.905	960	0.901	921	
	Regular	0.928	78.1	0.935	85.3	
PCAM	Ismail	0.911	38.4	0.929	78.4	
FCAM	Ours (fixed $q$ )	0.926	987	0.931	801	
	Ours (adpt. q)	0.933	1030	0.939	956	
	Regular	0.687	3.84	0.744	4.29	
ImageNet-1k	Ismail	0.653	5.13	0.684	6.05	
imagenet-ik	Ours (fixed $q$ )	0.671	215	0.721	266	
	Ours (adpt. q)	0.682	321	0.738	368	

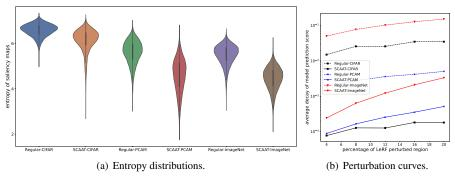
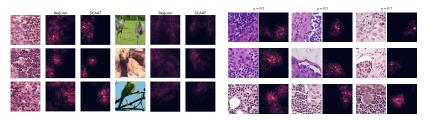


Figure 2: (a) Comparison of saliency map entropy distributions. (b) Comparison of the confidence-decay curve.

leading to slight interpretability sacrifice but significant efficiency gains (see the last row in Table 3). There is a trade-off between quality of adversarial samples and the computational efficiency.

Towards the computational efficiency, we simply determine irrelevant features in each image according to the saliency map of vallina gradients. Despite requiring several extra back-propagation steps, we also experimented with Smooth Grad [12], which more precisely indicates uncritical features then prevents the model from being desensitised to the critical features. The performance can be further improved by introducing this more advanced saliency method, but the computational overhead will be greatly increased during training.



- (a) Saliency map comparison.
- (b) Samples of different q values.

Figure 3: (a) Visualizations of saliency maps of baseline model and ours. Left pane is for PCAM and right pane is for ImageNet-1k. (b) Visualizations of training samples and their saliency maps with values of q which are searched in the training process.

Table 3: **Efficiency Comparison.** We evaluate the extra training cost of our method. The Gini Index proposed in [2] measures the sparsity of saliency maps.

Dataset	Method	Acc(%)	Gini Index ↑	Time
	Regular	68.7±0.1	0.455	1.0×
ImageNet-1k	Ours (PGD-4)	68.3±0.2	0.601	2.5×
	Ours (FGSM)	68.4±0.2	0.578	1.4×

## 5 Conclusion

In this work, we focus on improving interpretability of deep neural networks by denoising the saliency maps of a model. We proposed a model-agnostic adversary-based training method using saliency map as constraints to desensitize a model to irrelevant features. Motivated by the observation that the ratio of irrelevant features varies across training samples, the proposed method iteratively estimates the ratio of irrelevant features in a saliency map for further desensitizing perturbation, according to the dynamic impact on the model. Experiments showed our proposed training method achieves significant improvement on the quality of saliency map for both natural and pathological images without sacrifying model performance.

## 6 Acknowledgement

This research was supported in part by the NIFDC Key Technology Research Grant (GJJS-2022-3-1). We thank Qiuchuan Liang for doing some data processing work.

## References

- [1] Julius Adebayo, Justin Gilmer, Michael Muelly, Ian Goodfellow, Moritz Hardt, and Been Kim. Sanity checks for saliency maps. *Advances in neural information processing systems*, 31, 2018.
- [2] Julius Adebayo, Michael Muelly, Ilaria Liccardi, and Been Kim. Debugging tests for model explanations. *arXiv preprint arXiv:2011.05429*, 2020.

- [3] Jimmy Ba and Rich Caruana. Do deep nets really need to be deep? *Advances in neural information processing systems*, 27, 2014.
- [4] Sebastian Bach, Alexander Binder, Grégoire Montavon, Frederick Klauschen, Klaus-Robert Müller, and Wojciech Samek. On pixel-wise explanations for non-linear classifier decisions by layer-wise relevance propagation. *PloS one*, 10(7):e0130140, 2015.
- [5] David Baehrens, Timon Schroeter, Stefan Harmeling, Motoaki Kawanabe, Katja Hansen, and Klaus-Robert Müller. How to explain individual classification decisions. *The Journal of Machine Learning Research*, 11:1803–1831, 2010.
- [6] Tao Bai, Jinqi Luo, Jun Zhao, Bihan Wen, and Qian Wang. Recent advances in adversarial training for adversarial robustness. *arXiv preprint arXiv:2102.01356*, 2021.
- [7] Prasad Chalasani, Jiefeng Chen, Amrita Roy Chowdhury, Xi Wu, and Somesh Jha. Concise explanations of neural networks using adversarial training. In *International Conference on Machine Learning*, pages 1383–1391. PMLR, 2020.
- [8] Jia Deng, Wei Dong, Richard Socher, Li-Jia Li, Kai Li, and Li Fei-Fei. Imagenet: A large-scale hierarchical image database. In *2009 IEEE conference on computer vision and pattern recognition*, pages 248–255. Ieee, 2009.
- [9] Terrance DeVries and Graham W Taylor. Improved regularization of convolutional neural networks with cutout. *arXiv preprint arXiv:1708.04552*, 2017.
- [10] Nicholas Frosst and Geoffrey Hinton. Distilling a neural network into a soft decision tree. *arXiv preprint arXiv:1711.09784*, 2017.
- [11] Reza Ghaeini, Xiaoli Z Fern, Hamed Shahbazi, and Prasad Tadepalli. Saliency learning: Teaching the model where to pay attention. *arXiv preprint arXiv:1902.08649*, 2019.
- [12] Amirata Ghorbani, Abubakar Abid, and James Zou. Interpretation of neural networks is fragile. In *Proceedings of the AAAI conference on artificial intelligence*, volume 33, pages 3681–3688, 2019.
- [13] Ian J Goodfellow, Jonathon Shlens, and Christian Szegedy. Explaining and harnessing adversarial examples. *arXiv preprint arXiv:1412.6572*, 2014.
- [14] Kaiming He, Xiangyu Zhang, Shaoqing Ren, and Jian Sun. Deep residual learning for image recognition. In *Proceedings of the IEEE conference on computer vision and pattern recognition*, pages 770–778, 2016.
- [15] Sara Hooker, Dumitru Erhan, Pieter-Jan Kindermans, and Been Kim. A benchmark for interpretability methods in deep neural networks. *Advances in neural information processing systems*, 32, 2019.
- [16] Qibin Hou, PengTao Jiang, Yunchao Wei, and Ming-Ming Cheng. Self-erasing network for integral object attention. *Advances in Neural Information Processing Systems*, 31, 2018.
- [17] Peixiang Huang, Li Liu, Renrui Zhang, Song Zhang, Xinli Xu, Baichao Wang, and Guoyi Liu. Tig-bev: Multi-view bev 3d object detection via target inner-geometry learning, 2022.

- [18] Peixiang Huang, Songtao Zhang, Yulu Gan, Rui Xu, Rongqi Zhu, Wenkang Qin, Limei Guo, Shan Jiang, and Lin Luo. Assessing and enhancing robustness of deep learning models with corruption emulation in digital pathology, 2023.
- [19] Aya Abdelsalam Ismail, Mohamed Gunady, Luiz Pessoa, Hector Corrada Bravo, and Soheil Feizi. Input-cell attention reduces vanishing saliency of recurrent neural networks. *Advances in Neural Information Processing Systems*, 32, 2019.
- [20] Aya Abdelsalam Ismail, Hector Corrada Bravo, and Soheil Feizi. Improving deep learning interpretability by saliency guided training. *Advances in Neural Information Processing Systems*, 34:26726–26739, 2021.
- [21] Pieter-Jan Kindermans, Sara Hooker, Julius Adebayo, Maximilian Alber, Kristof T Schütt, Sven Dähne, Dumitru Erhan, and Been Kim. The (un) reliability of saliency methods. *Explainable AI: Interpreting, explaining and visualizing deep learning*, pages 267–280, 2019.
- [22] Alex Krizhevsky, Geoffrey Hinton, et al. Learning multiple layers of features from tiny images. 2009.
- [23] Solomon Kullback and Richard A Leibler. On information and sufficiency. *The annals of mathematical statistics*, 22(1):79–86, 1951.
- [24] Krishna Kumar Singh and Yong Jae Lee. Hide-and-seek: Forcing a network to be meticulous for weakly-supervised object and action localization. In *Proceedings of the IEEE International Conference on Computer Vision*, pages 3524–3533, 2017.
- [25] Kunpeng Li, Ziyan Wu, Kuan-Chuan Peng, Jan Ernst, and Yun Fu. Tell me where to look: Guided attention inference network. In *Proceedings of the IEEE Conference on Computer Vision and Pattern Recognition*, pages 9215–9223, 2018.
- [26] Jianhua Lin. Divergence measures based on the shannon entropy. *IEEE Transactions on Information theory*, 37(1):145–151, 1991.
- [27] Scott M Lundberg and Su-In Lee. A unified approach to interpreting model predictions. *Advances in neural information processing systems*, 30, 2017.
- [28] Tao Ma, Chao Zhang, Min Lu, and Lin Luo. Agmdt: Virtual staining of renal histology images with adjacency-guided multi-domain transfer, 2023.
- [29] Aleksander Madry, Aleksandar Makelov, Ludwig Schmidt, Dimitris Tsipras, and Adrian Vladu. Towards deep learning models resistant to adversarial attacks. *arXiv preprint arXiv:1706.06083*, 2017.
- [30] Pratyush Maini, Eric Wong, and Zico Kolter. Adversarial robustness against the union of multiple perturbation models. In *International Conference on Machine Learning*, pages 6640–6650. PMLR, 2020.
- [31] Seyed-Mohsen Moosavi-Dezfooli, Alhussein Fawzi, and Pascal Frossard. Deepfool: a simple and accurate method to fool deep neural networks. In *Proceedings of the IEEE conference on computer vision and pattern recognition*, pages 2574–2582, 2016.

- [32] Tianyu Pang, Xiao Yang, Yinpeng Dong, Hang Su, and Jun Zhu. Bag of tricks for adversarial training. *arXiv preprint arXiv:2010.00467*, 2020.
- [33] Vitali Petsiuk, Abir Das, and Kate Saenko. Rise: Randomized input sampling for explanation of black-box models. *arXiv preprint arXiv:1806.07421*, 2018.
- [34] Kristina Preuer, Günter Klambauer, Friedrich Rippmann, Sepp Hochreiter, and Thomas Unterthiner. Interpretable deep learning in drug discovery, 2019.
- [35] Wenkang Qin, Rui Xu, Shan Jiang, Tingting Jiang, and Lin Luo. Pathtr: Context-aware memory transformer for tumor localization in gigapixel pathology images. In *Proceedings of the Asian Conference on Computer Vision*, pages 3603–3619, 2022.
- [36] Wenkang Qin, Rui Xu, Peixiang Huang, Xiaomin Wu, Heyu Zhang, and Lin Luo. What a whole slide image can tell? subtype-guided masked transformer for pathological image captioning. *arXiv preprint arXiv:2310.20607*, 2023.
- [37] Marco Tulio Ribeiro, Sameer Singh, and Carlos Guestrin. "why should i trust you?" explaining the predictions of any classifier. In *Proceedings of the 22nd ACM SIGKDD international conference on knowledge discovery and data mining*, pages 1135–1144, 2016.
- [38] Andrew Slavin Ross, Michael C Hughes, and Finale Doshi-Velez. Right for the right reasons: Training differentiable models by constraining their explanations. *arXiv* preprint arXiv:1703.03717, 2017.
- [39] Wojciech Samek, Alexander Binder, Grégoire Montavon, Sebastian Lapuschkin, and Klaus-Robert Müller. Evaluating the visualization of what a deep neural network has learned. *IEEE transactions on neural networks and learning systems*, 28(11):2660–2673, 2016.
- [40] Wojciech Samek, Alexander Binder, Grégoire Montavon, Sebastian Lapuschkin, and Klaus-Robert Müller. Evaluating the visualization of what a deep neural network has learned. *IEEE transactions on neural networks and learning systems*, 28(11):2660–2673, 2016.
- [41] Lukas Schott, Jonas Rauber, Matthias Bethge, and Wieland Brendel. Towards the first adversarially robust neural network model on mnist. *arXiv preprint arXiv:1805.09190*, 2018.
- [42] Ramprasaath R Selvaraju, Michael Cogswell, Abhishek Das, Ramakrishna Vedantam, Devi Parikh, and Dhruv Batra. Grad-cam: Visual explanations from deep networks via gradient-based localization. In *Proceedings of the IEEE international conference on computer vision*, pages 618–626, 2017.
- [43] Ali Shafahi, Mahyar Najibi, Mohammad Amin Ghiasi, Zheng Xu, John Dickerson, Christoph Studer, Larry S Davis, Gavin Taylor, and Tom Goldstein. Adversarial training for free! *Advances in Neural Information Processing Systems*, 32, 2019.
- [44] Avanti Shrikumar, Peyton Greenside, and Anshul Kundaje. Learning important features through propagating activation differences. In *International conference on machine learning*, pages 3145–3153. PMLR, 2017.

- [45] Karen Simonyan and Andrew Zisserman. Very deep convolutional networks for large-scale image recognition. *arXiv preprint arXiv:1409.1556*, 2014.
- [46] Karen Simonyan, Andrea Vedaldi, and Andrew Zisserman. Deep inside convolutional networks: Visualising image classification models and saliency maps. *arXiv preprint arXiv:1312.6034*, 2013.
- [47] Daniel Smilkov, Nikhil Thorat, Been Kim, Fernanda Viégas, and Martin Wattenberg. Smoothgrad: removing noise by adding noise. *arXiv preprint arXiv:1706.03825*, 2017.
- [48] Mukund Sundararajan, Ankur Taly, and Qiqi Yan. Axiomatic attribution for deep networks. In *International conference on machine learning*, pages 3319–3328. PMLR, 2017.
- [49] Harini Suresh, Nathan Hunt, Alistair Johnson, Leo Anthony Celi, Peter Szolovits, and Marzyeh Ghassemi. Clinical intervention prediction and understanding using deep networks. *arXiv preprint arXiv:1705.08498*, 2017.
- [50] Christian Szegedy, Wojciech Zaremba, Ilya Sutskever, Joan Bruna, Dumitru Erhan, Ian Goodfellow, and Rob Fergus. Intriguing properties of neural networks. *arXiv preprint arXiv:1312.6199*, 2013.
- [51] Richard Tomsett, Dan Harborne, Supriyo Chakraborty, Prudhvi Gurram, and Alun Preece. Sanity checks for saliency metrics. In *Proceedings of the AAAI conference on artificial intelligence*, volume 34, pages 6021–6029, 2020.
- [52] Richard Tomsett, Dan Harborne, Supriyo Chakraborty, Prudhvi Gurram, and Alun Preece. Sanity checks for saliency metrics. In *Proceedings of the AAAI conference on artificial intelligence*, volume 34, pages 6021–6029, 2020.
- [53] Sana Tonekaboni, Shalmali Joshi, Kieran Campbell, David K Duvenaud, and Anna Goldenberg. What went wrong and when? instance-wise feature importance for time-series black-box models. *Advances in Neural Information Processing Systems*, 33: 799–809, 2020.
- [54] Bastiaan S Veeling, Jasper Linmans, Jim Winkens, Taco Cohen, and Max Welling. Rotation equivariant CNNs for digital pathology. June 2018.
- [55] Lezi Wang, Ziyan Wu, Srikrishna Karanam, Kuan-Chuan Peng, Rajat Vikram Singh, Bo Liu, and Dimitris N Metaxas. Sharpen focus: Learning with attention separability and consistency. In *Proceedings of the IEEE/CVF International Conference on Computer Vision*, pages 512–521, 2019.
- [56] Yunchao Wei, Jiashi Feng, Xiaodan Liang, Ming-Ming Cheng, Yao Zhao, and Shuicheng Yan. Object region mining with adversarial erasing: A simple classification to semantic segmentation approach. In *Proceedings of the IEEE conference on computer vision and pattern recognition*, pages 1568–1576, 2017.
- [57] Mike Wu, Michael Hughes, Sonali Parbhoo, Maurizio Zazzi, Volker Roth, and Finale Doshi-Velez. Beyond sparsity: Tree regularization of deep models for interpretability. In *Proceedings of the AAAI conference on artificial intelligence*, volume 32, 2018.

- [58] Cheng Yang, Rui Xu, Ye Guo, Peixiang Huang, Yiru Chen, Wenkui Ding, Zhongyuan Wang, and Hong Zhou. Improving vision-and-language reasoning via spatial relations modeling, 2023.
- [59] Matthew D Zeiler and Rob Fergus. Visualizing and understanding convolutional networks. In *Computer Vision–ECCV 2014: 13th European Conference, Zurich, Switzerland, September 6-12, 2014, Proceedings, Part I 13*, pages 818–833. Springer, 2014.
- [60] Dinghuai Zhang, Tianyuan Zhang, Yiping Lu, Zhanxing Zhu, and Bin Dong. You only propagate once: Accelerating adversarial training via maximal principle. *Advances in Neural Information Processing Systems*, 32, 2019.
- [61] Bolei Zhou, Aditya Khosla, Agata Lapedriza, Aude Oliva, and Antonio Torralba. Learning deep features for discriminative localization. In *Proceedings of the IEEE conference on computer vision and pattern recognition*, pages 2921–2929, 2016.