💎 Parameter-Inverted Image Pyramid Networks

Xizhou Zhu^{1,2*}, Xue Yang^{2*}, Zhaokai Wang^{3,2*}, Hao Li^{4,2} Wenhan Dou^{1,5}, Junqi Ge^{1,5}, Lewei Lu⁵, Yu Qiao², Jifeng Dai^{1,2⊠}

¹Tsinghua University ²OpenGVLab, Shanghai AI Laboratory ³Shanghai Jiao Tong University ⁴The Chinese University of Hong Kong ⁵SenseTime Research

https://github.com/OpenGVLab/PIIP

Abstract

Image pyramids are commonly used in modern computer vision tasks to obtain multi-scale features for precise understanding of images. However, image pyramids process multiple resolutions of images using the same large-scale model, which requires significant computational cost. To overcome this issue, we propose a novel network architecture known as the Parameter-Inverted Image Pyramid Networks (PIIP). Our core idea is to use models with different parameter sizes to process different resolution levels of the image pyramid, thereby balancing computational efficiency and performance. Specifically, the input to PIIP is a set of multi-scale images, where higher resolution images are processed by smaller networks. We further propose a feature interaction mechanism to allow features of different resolutions to complement each other and effectively integrate information from different spatial scales. Extensive experiments demonstrate that the PIIP achieves superior performance in tasks such as object detection, segmentation, and image classification, compared to traditional image pyramid methods and single-branch networks, while reducing computational cost. Notably, when applying our method on a large-scale vision foundation model InternViT-6B, we improve its performance by 1%-2% on detection and segmentation with only 40%-60% of the original computation. These results validate the effectiveness of the PIIP approach and provide a new technical direction for future vision computing tasks.

1 Introduction

In modern computer vision, high-performance image perception systems increasingly rely on largescale pre-trained models. These models typically consume tens of thousands to millions of GPU hours during pre-training [42, 43, 40]. To adapt these expensively pre-trained models for fine-grained image perception tasks (*e.g.*, detection [4, 61, 55, 54] and segmentation [17, 48]), researchers usually combine them with image pyramids [39, 34] or feature pyramids [25, 41, 32]. This combination is crucial for constructing multi-scale features essential for image understanding.

However, integrating these pre-trained models with image pyramids results in significant computational overhead. Image pyramids process the same image at multiple resolutions with the same large-scale model, causing the computational demands to increase quadratically with the image resolutions across all scales. Although feature pyramids [25, 14, 41] aim to reduce this overhead, in MS COCO challenges [26], most top-performing models [46, 13, 63, 7] still rely on image pyramids due to their superior performance. Therefore, it is necessary to reduce the computing resources for building image pyramids while maintaining high performance.

To address this, our key idea is that it is unnecessary to employ vision models of equivalent size for feature extraction at all resolutions (Fig. 1(b-c)) or adopt a parameter-direct design (Fig. 1(d)).

^{*}Equal contribution. This work was completed by Zhaokai Wang and Hao Li during their internship at Shanghai Artificial Intelligence Laboratory. [⊠]Corresponding author: Jifeng Dai <daijifeng@tsinghua.edu.cn>.

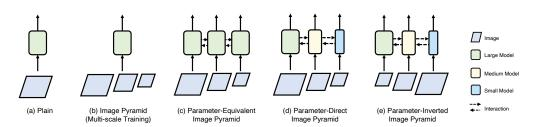


Figure 1: Different parameter-resolution designs of image pyramid networks. (a) Plain network which lacks multi-scale features. (b)(c) Inefficient image pyramid networks (shared weights / separate weights with interactions) using equivalently large networks for all scales. (d) Parameter-direct image pyramid network which processes high-resolution images with large models, leading to high computational cost. (e) Our efficient parameter-inverted image pyramid network (PIIP), which pairs models of increasing parameter sizes inversely with images of decreasing resolution. It delivers better performance than those of (b)(c)(d) with much lower computational cost.

Features at different resolutions can complement each other through adequate feature fusion, thereby enhancing computational efficiency and avoiding redundant modeling of similar information. Specifically, for lower-resolution pyramid levels, the smaller images allow the efficient use of larger models to extract rich contextual and semantic features. The high-resolution branches need only provide the detail information missing from the lower-resolution features, instead of re-modeling existing semantic information. Thus, high-resolution features can focus on smaller receptive fields with less semantic information, making it possible to use smaller models to save computational resources.

Building on this strategy, a low-cost and high-performance image pyramid network can be constructed using a series of models with increasing parameter size, paired inversely with images of decreasing resolution, as shown in Fig. 1(e). Each resolution level should be able to directly leverage existing pre-trained vision foundation models for feature extraction, avoiding the large computational costs for training multi-scale image pyramid networks from scratch. In addition, sufficient feature interactions between different levels are also required to ensure the complementarity of features at different scales and avoid redundant feature extractions.

To this end, we propose Parameter-Inverted Image Pyramid Networks (PIIP) based on the complementarity of image features at different resolutions. Specifically, the network takes images at multiple scales as inputs, where higher resolution features are extracted through networks with fewer parameters for local detail perception, and lower resolution features are extracted with more parameters for global information extraction. Additionally, we introduce a feature interaction module that allows features between different resolutions to complement each other. This structure reduces the number of parameters of high-resolution branches and effectively integrates information from different receptive fields, significantly reducing computational costs without sacrificing performance.

We conduct experiments on object detection, instance segmentation, semantic segmentation and image classification. Our method achieves better performance while reducing computational costs, compared to traditional image pyramids and single-branch networks. These results validate the effectiveness of our multi-resolution feature interaction strategy and parameter-inverted paradigm and provide a new direction for future visual computing. Our contributions are as follows:

1) We propose a novel architecture named Parameter-Inverted Image Pyramid (PIIP) that enhances the multi-scale representational capability of vision backbones with high computation efficiency. The proposed architecture is capable of effectively and flexibly utilizing strong pre-trained vision foundation models without the need for extensive training from scratch.

2) We evaluate our method on classic vision tasks of object detection, instance segmentation, semantic segmentation, and image classification. Through combination of existing pre-trained models, our method surpasses single-branch models and other image pyramid methods with higher performance and lower computation cost.

3) To validate the generalizability of PIIP on large-scale vision foundation models, we apply PIIP to InternViT-6B [8], improving its performance on object detection and semantic segmentation by 1.9% (55.7 AP^{b}) and 1.3% (59.7 mIoU) while reducing 43% and 58% of computational costs, respectively. We also provide extensive analysis and valuable insights on ablation and design guidelines for PIIP that may benefit future research.

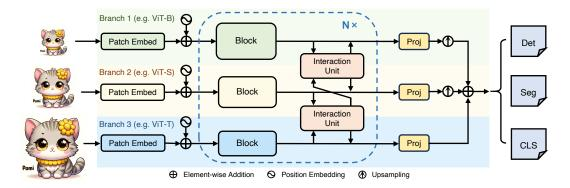


Figure 2: **Overall architecture of our method.** We use multi-resolution branches to process images of different resolutions, where larger images are handled by smaller models. Interaction Units build connections between branches. Branch merging combines the features of all branches to form the final output. Our architecture can leverage pre-trained models with different model sizes to build efficient image pyramids.

2 Related Work

Image Pyramids and Feature Pyramids. Image pyramids and feature pyramids are two widely used techniques to enhance the multi-scale perceptive ability for downstream dense prediction tasks. Image pyramids [58, 38, 39, 34] resize the original image and extract features of different resolutions separately, allowing models to accurately detect objects of various scales. However, this technique significantly increases computational costs. Feature pyramids [25, 14, 41, 59, 32] represent another method for constructing multi-scale feature representations by merging low-resolution, semantically strong features with high-resolution, semantically weak features. Although significantly reducing computational costs, they cannot fully replace image pyramids when detecting very small or large objects [38]. Our proposed architecture integrates both image and feature pyramids and introduces the parameter-inverted paradigm to achieve efficient computation.

Multi-branch Architectures. Multi-branch architectures have been widely adopted to combine features from different resolutions in various computer vision tasks, including image classification [5], object detection [44, 23, 7, 50], semantic segmentation [56, 15] and multimodal dialogues [31, 19]. CrossViT [5] adopts a two-branch structure with different patch sizes to obtain inputs of various scales and different model sizes to balance the computational load. HRNet series [44, 56, 15] adopt a four-branch architecture, where the number of branches gradually increases as the layers deepen. However, they do not adopt the parameter inversion paradigm and cannot utilize existing pre-trained models. In contrast, we propose a general model architecture that supports the use of pre-trained models with different parameters to build efficient image pyramids.

Redundancy Reduction for Visual Models. Extensive studies focus on reducing computational redundancy for acceleration. Some work exploits the sparsity of images to accelerate model inference by reducing the number of visual tokens. Dynamic ViT [37] and AdaViT [33] design lightweight prediction modules to predict and prune less informative tokens. EViT [24] and Evo-ViT [53] compute attention scores for each token from class token to identify less informative tokens and adopt accelerated processing strategies for them. Other approaches focus on improving the model structure for efficient computation, such as attention mechanisms [45, 15, 3] or gradually reducing the spatial resolution as the number of layers increases [28, 47, 18]. Orthogonal to the above studies, we propose to use a parameter-inverted design to avoid using large models to process high-resolution images, greatly reducing the computation redundancy.

3 Parameter-Inverted Image Pyramid Networks

To construct efficient image pyramid networks, we employ a multi-branch structure to handle images of different resolutions with different sizes of models. As shown in Fig. 2, our architecture consists of three parts: multi-resolution branches, cross-branch interactions, and branch merging. Each branch uses an off-the-shelf pre-trained model to process images of different resolutions, where larger resolutions are processed by branches with fewer parameters. Cross-branch interactions are

added every few blocks to fuse features across different feature scales. Branch merging combines the outputs from all branches to form a final output. We use the existing pre-trained ViTs [42, 43, 40] to initialize the branches, and initialize the interactions and branch merging from scratch.

3.1 Multi-Resolution Branches

The multi-resolution branches serve to extract representations from different image scales and semantic levels. The input image is first resized to different resolutions through bilinear interpolation, and then fed into corresponding branches to extract features at different scales. All the branches have the same number of blocks N, where each block contains one or multiple ViT [12] layers. Typically, blocks from different branches have different feature dimensions due to the pre-trained models, *e.g.* ViT-T, ViT-S and ViT-B. Branches with larger image sizes have a smaller number of parameters. For clarity, we refer to the branch with the largest number of parameters (with the smallest image size) as Branch 1, the second largest as Branch 2, and so on. The output of the *i*-th block of Branch *j* is denoted as $\mathcal{F}_j^i \in \mathbb{R}^{H_j W_j / P_j^2 \times D_j}$, where H_j, W_j, P_j, D_j are the image height, image width, patch size, and feature dimension of Branch *j*, respectively.

3.2 Cross-branch Interactions

Branches of different resolutions focus on different spatial scales and semantic levels. To enhance the features of different scales, we propose the cross-branch interactions. Each cross-branch interaction consists of several interaction *units*, where each unit builds connections between outputs from

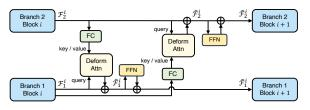


Figure 3: Structure of an interaction unit.

two feature-scale adjacent branches. The structure of the interaction unit is shown in Fig. 3.

Specifically, for the outputs of the *i*-th block of Branch 1 and 2, denoted as $\mathcal{F}_1^i \in \mathbb{R}^{H_1W_1/P_1^2 \times D_1}$ and $\mathcal{F}_2^i \in \mathbb{R}^{H_2W_2/P_2^2 \times D_2}$, we perform two deformable cross-attention [61] between the two features, denoted as Attention(·). Each cross attention is preceded by a linear layer FC(·) to project the feature dimension of key and value into that of the query, *i.e.* from D_1 to D_2 or vice versa. A feed-forward network FFN(·) is added after each cross attention to provide channel-wise feature fusion. The hidden dimension ratio of FFN is set to 0.25 to save computational overhead.

For the first cross-attention in the interaction unit, the interaction process can be formulated as:

$$\hat{\mathcal{F}}_1^i = \mathcal{F}_1^i + \gamma_1^i \text{Attention}(\text{norm}(\mathcal{F}_1^i), \text{norm}(\text{FC}(\mathcal{F}_2^i))), \tag{1}$$

$$\tilde{\mathcal{F}}_{1}^{i} = \hat{\mathcal{F}}_{1}^{i} + \tau_{1}^{i} \text{FFN}(\text{norm}(\hat{\mathcal{F}}_{1}^{i})), \tag{2}$$

where norm(·) is LayerNorm [1], τ_1^i and γ_1^i are learnable parameters, and $\tilde{\mathcal{F}}_1^i$ is the interaction output. τ_1^i and γ_1^i are initialized with 0 to ensure that the feature extraction of the original blocks (*i.e.* distribution of \mathcal{F}_1^i) will not be modified drastically due to the interactions, better utilizing the pre-trained weights.

Similarly, the second cross-attention is performed by switching the query and key/value to obtain $\tilde{\mathcal{F}}_2^i$. The outputs $\tilde{\mathcal{F}}_1^i$ and $\tilde{\mathcal{F}}_2^i$ are used for subsequent feature extractions. We only construct interaction units between each pair of feature-scale adjacent branches, such as Branch 1 & Branch 2 and Branch 2 & Branch 3.

3.3 Branch Merging

The final feature maps of all branches $\tilde{\mathcal{F}}_j^N$ have different spatial shapes and feature dimensions, where spatially larger feature maps have fewer feature dimensions. A single feature map fails to provide multi-scale semantic features, so we employ the branch merging module to merge the outputs of all branches into a single feature map.

As shown in Fig. 2, all branch outputs are first projected to the feature dimension of Branch 1 (the largest feature dimension) with $Proj(\cdot)$. Then, all branch outputs are upsampled by bilinear interpolation $Upsample(\cdot)$ into the feature map size of the last branch (the largest feature map size).

Table 1: **Comparison with baseline on COCO val2017.** We report the number of parameters and FLOPs of the backbone. <u>Underline</u> indicates FLOPs or metrics on par with the baseline. AP^{b} and AP^{m} represent box AP and mask AP, respectively.

Model	Resolution	#Param	#FLOPs		Mas	k R-CNN	$1 \times \text{sch}$	edule	
Model	Resolution	#Param	#FLOPS	AP^{b}	$\mathrm{AP}_{50}^{\mathrm{b}}$	$\rm AP^b_{75}$	AP^{m}	$\mathrm{AP}_{50}^{\mathrm{m}}$	AP_{75}^{m}
ViTDet-B [21]	1024	90M	463G	43.8	67.6	47.7	39.9	63.6	42.2
	1120/896/448	146M	243G	43.9	65.7	47.5	38.6	61.8	40.6
PIIP-TSB (ours)	1568/896/448	147M	287G	45.0	67.0	48.7	40.2	63.8	42.6
	1568/1120/672	149M	<u>453G</u>	46.6	68.4	51.1	41.4	65.2	44.3
ViTDet-L [21]	1024	308M	1542G	46.8	70.8	51.4	42.5	67.3	45.3
	1120/672/448	493M	727G	<u>46.7</u>	69.0	50.6	40.8	65.2	42.8
PIIP-SBL (ours)	1344/896/448	495M	1002G	48.2	71.0	52.8	42.5	67.3	45.4
	1568/896/672	497M	<u>1464G</u>	49.4	71.9	53.9	43.7	68.4	46.6
	1344/896/672/448	506M	755G	<u>46.9</u>	69.9	50.6	41.6	65.9	44.1
PIIP-TSBL (ours)	1568/1120/672/448	507M	861G	48.2	70.5	52.7	42.8	66.9	45.6
	1792/1568/1120/448	512M	<u>1535G</u>	49.6	72.4	54.2	44.2	69.2	47.5

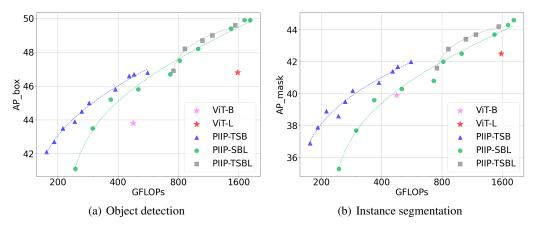


Figure 4: **Performance of different PIIP variants by adjusting input resolutions.** Detailed resolution configuration and results are provided in the appendix.

Finally, these outputs, with the same spatial shape and feature dimension, are added together with learnable scalar weights w_i to form the final output. This process can be formulated as:

$$\tilde{\mathcal{F}}_{j}^{\text{out}} = \text{Upsample}(\text{Proj}(\tilde{\mathcal{F}}_{j}^{N})), \tag{3}$$

$$\mathcal{F}^{\text{out}} = \sum_{j=1}^{M} w_j \tilde{\mathcal{F}}_j^{\text{out}},\tag{4}$$

where M is the number of branches. \mathcal{F}^{out} is the final feature map, which has the largest feature resolution and also the largest feature dimension across all branches.

For object detection and semantic segmentation, $Proj(\cdot)$ is a two-convolution layer with Group-Norm [49], and the final output \mathcal{F}^{out} is used for feature pyramid network [25] similar to ViTDet [21].

For image classification, we do not use the branch merging module, but instead append the original classification heads of the pre-trained models after each branch. The final classification score is the average of the output logits of all branches. We observe that using the pre-trained heads can speed up convergence compared to using a randomly initialized head after a branch merging module.

Method AP PVTv2-B5 [47] 47.	Ma		AP ^m	$\rm AP_{50}^{\rm m}$	AP_{75}^{m}	Method	AP ^b	AP_{50}^{b}	AP_{75}^{b}	AP^{m}	AP_{50}^{m}	AP_{75}^{m}
DVT:/2 P5 [47] 47		sk R-CNI							10		50	75
DVTv2 P5 [47] 47	1 606		Mask R-CNN 1× schedule							IN 1× so	chedule	
FVIV2=DJ[4/] = 4/.	4 08.0	51.9	42.5	65.7	46.0	Swin-L [28]	51.8	71.0	56.2	44.9	68.4	48.9
ViT-B [22] 42.	9 65.7	46.8	39.4	62.6	42.0	ConvNeXt-L [29]	53.5	72.8	58.3	46.4	70.2	50.2
ViTDet-B [21] 43.		46.9	39.2	62.7	41.4	PIIP-SBL (ours)	53.6	73.3	57.9	46.3	70.3	50.0
Swin-B [28] 46.	9 -	-	42.3	-	-		(Cascade	R-CNN	$3 \times + M_{s}$	S schedu	ıle
ViT-Adapter-B [7] 47.	0 68.2	51.4	41.8	65.1	44.9	Swin-B [28]	51.9	70.9	57.0	-	-	-
PIIP-TSB (ours) 47.	9 70.2	52.5	42.6	67.2	45.5	Shuffle-B [20]	52.2	71.3	57.0	-	-	-
V/TEL [22] 45	7 (8.0	40.4	41.5	(5.(11.0	ViT-B [22]	50.1	69.3	54.3	-	-	-
ViT-L [22] 45.		49.4	41.5	65.6	44.6	ViT-Adapter-B [7]	52.1	70.6	56.5	-	-	-
ViTDet-L [21] 46.		50.3	41.4	65.8	44.1	PIIP-TSB (ours)	53.1	72.3	57.4	46.5	70.1	51.1
ViT-Adapter-L [7] 48.	7 70.1	53.2	43.3	67.0	46.9	0 : 1 [20]	52.0	70.4	50.0	46.7	70.1	50.0
PIIP-SBL (ours) 49.	9 72.8	54.7	44.6	69.3	47.9	Swin-L [28]	53.9	72.4	58.8	46.7	70.1	50.8
	DINO $3 \times + MS$ schedule		RepLKNet-31L [11]	53.9	72.5	58.6	46.5	70.0	50.6			
			MS sch	eaule		ConvNeXt-L [29]	54.8	73.8	59.8	47.6	71.3	51.7
PIIP-SBL (ours) 57.	9 76.9	63.3	-	-	-	PIIP-SBL (ours)	54.5	73.8	59.1	47.7	71.6	52.1

Table 2: **Object detection and instance segmentation performance on COCO val2017.** 'MS' means multiscale training. Large-size models use ViT weights trained on ImageNet-21K.

Table 3: Experiments on the large-scale vision foundation model InternViT-6B.

Model	#Param	M	ask R-CNN 1× s	chedule		UperNet 160k			
would #Fafaili		#FLOPs	Resolution	AP^{b}	AP^{m}	Crop Size	#FLOPs	mIoU	
InternViT-6B [8]	5919M	24418G	1024	53.8	48.1	512^{2}	6105G	58.36	
	7269M	5643G	1280/1024/256	53.5	47.5	640/ <u>512²</u> /192	1903G	57.82	
PIIP-LH6B (ours)	7271M	10368G	1280/1024/512	54.4	47.8	640/ <u>512²</u> /256	2592G	58.42	
	7273M	13911G	1280/1024/640	55.7	49.0	640/ <u>512²</u> /384	4560G	59.65	

4 Experiments

4.1 Implementation Details

For comparison with Base-size models, we use pre-trained ViT-T/S/B as the branches to construct three-branch PIIP network, namely PIIP-TSB. Similarly, ViT-S/B/L are used to construct PIIP-SBL to match the computation of Large-size models. We also construct four-branch PIIP-TSBL with ViT-T/S/B/L. We set the number of interactions (each with 2 interaction units as shown in Fig. 2) N to 12, *i.e.* after every layer for ViT-T/S/B or after every two layers for ViT-L. We construct multiple variants of three-branch and four-branch models with different resolution configurations.

For object detection and segmentation, we use ViT-S/B/L pre-trained on ImageNet [10] from DeiT III [43], ViT-T from DeiT [42]. ViT-H from MAE [16] and InternViT-6B [8] are used for 6B-scale experiments. For all PIIP-SBL models, we use the ImageNet-21K 384-resolution pre-trained weights to compare with previous approaches. We adopt AdamW [30] optimizer with layer-wise learning rate decay [2] to train the model on 8 NVIDIA A800 GPUs. For image classification, in Base-size experiments we use pre-trained ViT-T/S/B weights from DeiT [42]. In Large-size experiments, since DeiT does not provide ViT-L models, we use ImageNet-21K pre-trained ViT-S/B/L weights from [40].

4.2 Object Detection and Instance Segmentation

Setting. The MS COCO [26] dataset is used to evaluate the performance on object detection and instance segmentation. We use three detectors, including Mask R-CNN [17], Cascade R-CNN [4] and DINO [57], based on MMDetection [6]. Following common practices [7], we adopt $1 \times (12 \text{ epochs})$ or $3 \times (36 \text{ epochs})$ training schedules and use window attention [21] to save time and memory. The total batch size is 16, and the initial learning rate and weight decay are 1e-4 and 0.05.

Effectiveness of Parameter-Inverted Image Pyramid. To demonstrate the performance and computational advantages of the Parameter-Inverted Image Pyramid (PIIP) Networks, we perform validation on two baseline models ViTDet-B and ViTDet-L [21] in Table 1. Taking the three-branch structure as an example, while maintaining similar performance with ViTDet-B, our PIIP-TSB reduces the computational cost by 47.5% (243G vs. 463G) and 38.0% (287G vs. 463G) in object detection and instance segmentation tasks respectively. Similarly, compared with ViTDet-L, our PIIP-SBL reduces the computational cost by about 52.9% (727G vs. 1,542G) and 35.0% (1,002G vs. 1,542G) in the above two tasks respectively. On the other hand, with similar computational cost as

Table 4: Experiments of initializing with different pre-trained weights on COCO val2017 with PIIP-SBL 1568/1120/672.

ViT-S	ViT-B / ViT-L	AP ^b	AP^{m}
AugReg [40]	AugReg [40]	48.3	42.6
DeiT III [43]	Uni-Perceiver [62]	48.8	42.9
DeiT III [43]	MAE [16]	49.1	43.0
DeiT III [43]	DeiT III [43]	50.0	44.4
DeiT III [43]	DINOv2 [35]	51.0	44.7
DeiT III [43]	BEiTv2 [36]	51.8	45.4

Table 5: Comparison with baseline on ADE20K using UperNet.

Method	Crop Size	#FLOPS	mIoU	
ViT-B	640^{2}	159G	51.0	
PIIP-TSB (ours)	896/ <u>448²</u> /336	118G	51.6	
ViT-L	640^{2}	545G	53.6	
PIIP-SBL (ours)	1120/ <u>448²</u> /336	456G	54.3	

Table 6: Semantic segmentation performance onADE20K using UperNet.

Method	Crop Size	mIoU
Swin-B [28]	512^{2}	48.1
ConvNeXt-B [29]	512^{2}	49.1
RepLKNet-31B [11]	512^{2}	49.9
SLaK-B [27]	512^{2}	50.2
InternImage-B [46]	512^{2}	50.2
PIIP-TSB (ours)	896/ <u>448²</u> /336	51.6
Swin-L [28]	640^{2}	52.1
RepLKNet-31L [11]	640^{2}	52.4
ConvNeXt-L [29]	640^{2}	53.2
ConvNeXt-XL [29]	640^{2}	53.6
InternImage-L [46]	640^{2}	53.9
PIIP-SBL (ours)	1120/ <u>448²</u> /336	54.3

the baseline, PIIP-TSB and PIIP-SBL improve the object detection performance by 2.8% and 2.6%, respectively, and instance segmentation by 1.5% and 1.2%, compared to ViTDet-B and ViTDet-L. To better illustrate the above conclusion, we depict the trend between the computational cost and performance of different PIIP model combinations by adjusting the input resolution, as shown in Fig. 4. Furthermore, when we use the four-branch structures, the curve in the figure is slightly better than that of the three-branch structure.

Results with Base-size and Large-size models. As shown in Table 2, combined with Mask R-CNN, PIIP achieves higher performance than ViT-Adapter by a considerable margin, about 0.9% and 1.2% on AP^{b} . With a more powerful detector Cascade R-CNN and stronger training schedule (3× + MS), PIIP-TSB and PIIP-SBL achieve competitive performance of 53.1% and 54.5% AP^{b} , respectively. Finally, we achieve 57.9% AP^{b} with the DINO [57] detector.

Results with InternViT-6B. We further examine PIIP on an extremely large vision foundation model InternViT-6B [8], and finally achieve 55.7% AP^{b} by using Mask R-CNN 1× training schedule. In addition, as can be seen from Table 3, our PIIP can save nearly 43% of the computation and achieve better performance than single-branch InternViT-6B by 1.9% on AP^{b} and 0.9% on AP^{m} .

Results with different pre-training methods. We initialize PIIP-SBL with pre-trained ViT S/B/L weights from AugReg [40], Uni-Perceiver [62], MAE [16], DeiT III [43], DINOv2 [35] and BEiTv2 [36]. As shown in Table 4, the BEiTv2-initialized model achieves the best performance.

4.3 Semantic Segmentation

Setting. We use UperNet [52] as the basic framework to train on the ADE20K [60] dataset based on MMSegmentation [9]. We follow the settings of [28] to train the model for 160k iterations. The batch size, initial learning rate and weight decay are 16, 4e-5 and 0.05.

Results with Base-size and Large-size models. In Table 5, PIIP can achieve better performance with fewer computations. Moreover, PIIP-TSB in Table 6 attains 51.6% mIoU with UperNet, exceeding InternImage-B [46] by 1.4%. Similarly, PIIP-SBL yields the results of 54.3% mIoU, which is outstanding compared to counterparts like ConvNeXt-XL [29] and InternImage-L [46].

Results with InternViT-6B. Similar to the conclusions obtained in the object detection experiment, our method achieves performance close to the baseline but saves about 58% FLOPs, and finally achieves 59.65% without using any additional optimization techniques.

4.4 Image Classification

Setting. We load the pre-trained models for each branch and train the model for 20 epochs on ImageNet-1K [10]. The batch size, initial learning rate and weight decay are 1024, 3e-5 and 0.1. The learning rate for the random initialized interactions is 10 times the base learning rate, *i.e.* 3e-4. The other settings mainly follow the fine-tuning recipe of [43] and are provided in the appendix.

	1		
Model	Resolution	#FLOPs	Top-1 Acc
DeiT-B [42]	224	17.2G	81.8
PIIP-TSB (ours)	368/192/128	<u>17.4G</u>	82.1
ViT-L [40]	224	61.6G	84.0
ViT-L [40] (our impl.)	224	61.6G	85.2
PIIP-SBL (ours)	320/160/96	39.0G	<u>85.2</u>
PIIP-SBL (ours)	384/192/128	<u>61.2G</u>	85.9

Table 7: Image classification performance on ImageNet. Underline

indicates FLOPs or metrics on par with the baseline.

Table 8: **Ablation on Branch Merging** with PIIP-TSB under resolution 1568/896/672.

Out Branch	AP ^b	AP^{m}
В	43.1	37.0
S	44.7	39.1
Т	45.6	40.6
B+S	45.4	39.8
B+T	46.3	41.1
S+T	46.2	40.9
B+S+T	46.6	41.4

Table 9: Ablation on image pyramid and parameter-inverted design. 'PI' and 'IP', 'Inter.' represent parameter-inverted, image pyramid and interactions. 'MS' means multi-scale training.

	Darashaa	ы	m	Tertera	Deschaften	#D	#FLOD-		Mas	R-CNN	$1 \times \text{sch}$	nedule	
Figure	Branches	PI	IP	Inter.	Resolution	#Param	#FLOPs	AP^{b}	$\rm AP_{50}^{b}$	$\mathrm{AP^b_{75}}$	$\mathrm{AP^m}$	$\rm AP_{50}^{m}$	$\mathrm{AP^m_{75}}$
Fig. 1(a)	В				1024	90M	463G	43.8	67.6	47.7	39.9	63.6	42.2
Fig. 1(b)	В		\checkmark		MS	90M	463G	44.8	69.2	49.1	41.0	65.8	43.9
-	BBB		\checkmark		896/448/224	262M	369G	43.3	65.8	46.6	37.9	61.5	39.6
-	BBB		\checkmark		896/672/224	263M	457G	43.8	66.3	47.3	38.2	62.2	39.7
Fig. 1(c)	BBB		\checkmark	\checkmark	896/448/224	341M	466G	44.5	66.5	48.2	38.7	62.6	40.6
-	TSB			\checkmark	896/896/896	148M	468G	44.6	66.4	48.3	39.0	62.7	41.4
Fig. 1(d)	TSB		\checkmark	\checkmark	448/672/896	147M	452G	42.6	64.2	45.6	36.5	59.5	38.0
Fig. 1(e)	TSB	\checkmark	\checkmark	\checkmark	1568/1120/672	149M	453G	46.6	68.4	51.1	41.4	65.2	44.3
Fig. 1(a)	L				1024	308M	1542G	46.8	70.8	51.4	42.5	67.3	45.3
Fig. 1(c)	LLL		\checkmark	\checkmark	896/448/224	1053M	1458G	46.9	69.7	51.2	40.8	65.3	43.3
-	SBL			\checkmark	848/848/848	495M	1539G	47.2	69.4	51.0	41.1	65.4	43.7
Fig. 1(e)	SBL	\checkmark	\checkmark	\checkmark	1568/896/672	497M	1464G	49.4	71.9	53.9	43.7	68.4	46.6

Results. As shown in Table 7, when compared with the DeiT baseline, our PIIP-SBL reduces the computational cost by 36.7% (39.0G vs. 61.6G) while maintaining the performance. When using a similar computational cost as the baseline models, PIIP-TSB and PIIP-SBL improve the top-1 accuracy by 0.3% and 0.7%, respectively.

4.5 Ablation Study

Superiority of parameter-inverted image networks. We evaluate the effectiveness of the image pyramid and parameter-inverted design by comparing our method with other methods, e.g. designs in Fig. 1. First of all, a single-branch with multi-scale training is the simplest image pyramid practice, as shown in Table 9. Compared with the baseline model, its performance improvement is limited (44.8% vs. 43.8%). Secondly, we conduct experiments by controlling the scale of the branch model and the input resolution while ensuring that the total computational cost is close. Specifically, when using the same input image resolution, the combination of models of different sizes does not bring significant improvements to detection performance. Correspondingly, when the three branches use the same model (e.g. BBB), the input image resolution is adjusted to the pyramid structure. The performance of the final model is slightly improved on AP^b (44.5% vs. 43.8%), but the AP^m drops significantly (38.7% vs 39.9%) due to the reduction of the maximum resolution. The former demonstrates the importance of the image pyramid, and the latter further demonstrates the need for the image pyramid to maintain a larger image scale range, which is especially essential for instance segmentation. Drawing on experience, parameter-inverted image networks are an efficient design method that can meet the above requirements, especially when compared to its opposite configuration parameter-direct image pyramid, i.e. TSB with 448/672/896 resolution (46.6% vs. 42.6%). As shown in Table 9, with less computation than the baseline, the model can support image inputs in the maximum range from 672 to 1,568, and the performance is significantly improved.

Design guidelines for parameter-inverted image networks. Through extensive practice, there are two empirical design guidelines when scaling up the model: 1) Prioritize increasing the image resolution of the largest image branch: as shown in the blue dashed circle in Fig. 5(a), the input resolution of the largest image branch is greatly increased without causing a sharp increase in the total computational cost. 2) The largest model does not need to exceed the compared baseline model:

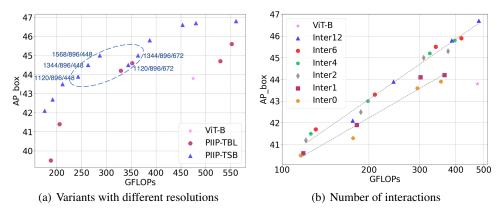


Figure 5: Ablation on model variants and number of interactions.

Table 10: Ablation on attention type and number of interactions with PIIP-TSB 1120/896/448.

#Interaction		Regula	ar Atten	tion		Deformable Attention					
#Interaction	#FLOPs	AP^{b}	$\mathrm{AP}_{\mathrm{l}}^{\mathrm{b}}$	$\mathrm{AP}^\mathrm{b}_\mathrm{m}$	$\rm AP_s^b$	#FLOPs	AP^{b}	$\mathrm{AP}_{\mathrm{l}}^{\mathrm{b}}$	$\mathrm{AP}^\mathrm{b}_\mathrm{m}$	$\rm AP_s^b$	
0	176G	41.3	59.0	44.6	22.5	176G	41.3	59.0	44.6	22.5	
1	211G	41.1	59.1	44.9	22.6	182G	41.9	59.8	45.5	22.4	
2	245G	41.7	59.5	45.2	22.7	187G	42.5	60.5	46.4	23.1	
4	315G	41.6	59.2	45.3	22.8	198G	43.0	61.0	47.3	23.3	
6	384G	42.1	59.7	45.8	23.2	210G	43.3	61.8	46.9	23.6	
12	592G	42.0	60.0	45.9	23.1	243G	43.9	62.4	47.9	24.4	

Table 11: Ablation on interaction of	directions with PIIP-TSE	3 under resolution 1120/896/448.
--------------------------------------	--------------------------	----------------------------------

Туре						46 • Type1
#FLOPs	210G	230G	230G	243G	283G	45 A Type4 A A A A A A A A A A A A A A A A A A A
$\rm AP^b$	43.5	43.2	43.6	43.9	44.0	43
$\mathbf{AP^m}$	38.7	38.3	38.6	38.6	38.7	42
						200 250 300 350 400 450 GFLOPs

the introduction of larger models will limit the resolution range of the image pyramid, e.g. TSB is more cost-effective than TBL according to Fig. 5(a).

Branch merging. Experiments in Table 8 prove that branch merging of all branches yields the best performance by providing multi-scale semantically rich features, compared to only using feature maps from single or partial branches.

Attention type. The core of information interaction between branches is cross-attention. We adopt PIIP-TSB with resolution 1120/896/448 as the basic model and investigate two different attention mechanisms. As shown in Table 10, deformable attention [51] with linear complexity can significantly improve the performance of the model without substantially increasing the computational cost. We end up using deformable attention as the default configuration. Notably, it can be replaced by other more advanced attention mechanisms in the future to further boost performance.

Number of interactions. As shown in Table 10, no matter which attention mechanism is used, the increase in the number of interactions will improve the performance of the model to varying degrees. Since it also increases the computational cost, we further explore the cost-effectiveness of different numbers of interactions. We conduct experiments with different resolution combinations on models with different numbers of interactions, and the scatter plot of all results is shown in Fig. 5(b). It can be seen that when the number of interactions is small (less than 2), the growth trend of model performance with the increase in computational cost is relatively slow. We attribute this to too few interactions and insufficient information complementation between branches. Therefore, we use 12 interactions by default. Note that as the model size increases (*e.g.* more layers), the number of interactions can also increase accordingly.

Interaction direction between branches. We compare five different interaction directions in Table 11. Considering both the computational cost and performance, we finally choose the fourth method, *i.e.* bidirectional connections of adjacent branches, as the default choice. As can be seen from the scatter plot in Table 11, all the interaction directions achieve a satisfactory performance-computation balance, validating their ability to improve communication between branches.

5 Conclusion

This paper introduces the Parameter-Inverted Image Pyramid Networks (PIIP) to address the computational challenges of traditional image pyramids. With the parameter-inverted design and feature interaction mechanism, PIIP effectively balances computational efficiency and performance. Extensive experiments on detection, segmentation and classification tasks demonstrate that PIIP outperforms traditional methods and single-branch networks while reducing computational costs, providing an efficient and effective framework of multi-scale feature integration for future research.

References

- [1] Jimmy Lei Ba, Jamie Ryan Kiros, and Geoffrey E Hinton. Layer normalization. *arXiv preprint* arXiv:1607.06450, 2016.
- [2] Hangbo Bao, Li Dong, Songhao Piao, and Furu Wei. Beit: Bert pre-training of image transformers. In *International Conference on Learning Representations*, 2021.
- [3] Han Cai, Junyan Li, Muyan Hu, Chuang Gan, and Song Han. Efficientvit: Lightweight multi-scale attention for high-resolution dense prediction. In *Proceedings of the IEEE/CVF International Conference* on Computer Vision, pages 17302–17313, 2023.
- [4] Zhaowei Cai and Nuno Vasconcelos. Cascade r-cnn: Delving into high quality object detection. In Proceedings of the IEEE conference on computer vision and pattern recognition, pages 6154–6162, 2018.
- [5] Chun-Fu Richard Chen, Quanfu Fan, and Rameswar Panda. Crossvit: Cross-attention multi-scale vision transformer for image classification. In *Proceedings of the IEEE/CVF international conference on computer* vision, pages 357–366, 2021.
- [6] Kai Chen, Jiaqi Wang, Jiangmiao Pang, Yuhang Cao, Yu Xiong, Xiaoxiao Li, Shuyang Sun, Wansen Feng, Ziwei Liu, Jiarui Xu, Zheng Zhang, Dazhi Cheng, Chenchen Zhu, Tianheng Cheng, Qijie Zhao, Buyu Li, Xin Lu, Rui Zhu, Yue Wu, Jifeng Dai, Jingdong Wang, Jianping Shi, Wanli Ouyang, Chen Change Loy, and Dahua Lin. MMDetection: Open mmlab detection toolbox and benchmark. arXiv preprint arXiv:1906.07155, 2019.
- [7] Zhe Chen, Yuchen Duan, Wenhai Wang, Junjun He, Tong Lu, Jifeng Dai, and Yu Qiao. Vision transformer adapter for dense predictions. In *International Conference on Learning Representations*, 2022.
- [8] Zhe Chen, Jiannan Wu, Wenhai Wang, Weijie Su, Guo Chen, Sen Xing, Muyan Zhong, Qinglong Zhang, Xizhou Zhu, Lewei Lu, Bin Li, Ping Luo, Tong Lu, Yu Qiao, and Jifeng Dai. Internvl: Scaling up vision foundation models and aligning for generic visual-linguistic tasks. In *Proceedings of the IEEE/CVF* conference on computer vision and pattern recognition, 2024.
- [9] MMSegmentation Contributors. MMSegmentation: Openmmlab semantic segmentation toolbox and benchmark. https://github.com/open-mmlab/mmsegmentation, 2020.
- [10] Jia Deng, Wei Dong, Richard Socher, Li-Jia Li, Kai Li, and Li Fei-Fei. Imagenet: A large-scale hierarchical image database. In *Proceedings of the IEEE/CVF conference on computer vision and pattern recognition*, pages 248–255, 2009.
- [11] Xiaohan Ding, Xiangyu Zhang, Jungong Han, and Guiguang Ding. Scaling up your kernels to 31x31: Revisiting large kernel design in cnns. In *Proceedings of the IEEE/CVF conference on computer vision and pattern recognition*, pages 11963–11975, 2022.
- [12] Alexey Dosovitskiy, Lucas Beyer, Alexander Kolesnikov, Dirk Weissenborn, Xiaohua Zhai, Thomas Unterthiner, Mostafa Dehghani, Matthias Minderer, Georg Heigold, Sylvain Gelly, Jakob Uszkoreit, and Neil Houlsby. An image is worth 16x16 words: Transformers for image recognition at scale. *International Conference on Learning Representations*, 2021.
- [13] Yuxin Fang, Wen Wang, Binhui Xie, Quan Sun, Ledell Wu, Xinggang Wang, Tiejun Huang, Xinlong Wang, and Yue Cao. Eva: Exploring the limits of masked visual representation learning at scale. In *Proceedings* of the IEEE/CVF Conference on Computer Vision and Pattern Recognition, pages 19358–19369, 2023.

- [14] Golnaz Ghiasi, Tsung-Yi Lin, and Quoc V Le. Nas-fpn: Learning scalable feature pyramid architecture for object detection. In *Proceedings of the IEEE/CVF conference on computer vision and pattern recognition*, pages 7036–7045, 2019.
- [15] Jiaqi Gu, Hyoukjun Kwon, Dilin Wang, Wei Ye, Meng Li, Yu-Hsin Chen, Liangzhen Lai, Vikas Chandra, and David Z Pan. Hrvit: Multi-scale high-resolution vision transformer. arXiv preprint arXiv:2111.01236, 2021.
- [16] Kaiming He, Xinlei Chen, Saining Xie, Yanghao Li, Piotr Dollár, and Ross Girshick. Masked autoencoders are scalable vision learners. In *Proceedings of the IEEE/CVF conference on computer vision and pattern recognition*, pages 16000–16009, 2022.
- [17] Kaiming He, Georgia Gkioxari, Piotr Dollár, and Ross Girshick. Mask r-cnn. In *Proceedings of the IEEE/CVF International Conference on Computer Vision*, pages 2961–2969, 2017.
- [18] Byeongho Heo, Sangdoo Yun, Dongyoon Han, Sanghyuk Chun, Junsuk Choe, and Seong Joon Oh. Rethinking spatial dimensions of vision transformers. In *Proceedings of the IEEE/CVF international* conference on computer vision, pages 11936–11945, 2021.
- [19] Wenyi Hong, Weihan Wang, Qingsong Lv, Jiazheng Xu, Wenmeng Yu, Junhui Ji, Yan Wang, Zihan Wang, Yuxiao Dong, Ming Ding, et al. Cogagent: A visual language model for gui agents. arXiv preprint arXiv:2312.08914, 2023.
- [20] Zilong Huang, Youcheng Ben, Guozhong Luo, Pei Cheng, Gang Yu, and Bin Fu. Shuffle transformer: Rethinking spatial shuffle for vision transformer. *arXiv preprint arXiv:2106.03650*, 2021.
- [21] Yanghao Li, Hanzi Mao, Ross Girshick, and Kaiming He. Exploring plain vision transformer backbones for object detection. In *European Conference on Computer Vision*, pages 280–296. Springer, 2022.
- [22] Yanghao Li, Saining Xie, Xinlei Chen, Piotr Dollar, Kaiming He, and Ross Girshick. Benchmarking detection transfer learning with vision transformers. *arXiv preprint arXiv:2111.11429*, 2021.
- [23] Tingting Liang, Xiaojie Chu, Yudong Liu, Yongtao Wang, Zhi Tang, Wei Chu, Jingdong Chen, and Haibin Ling. Cbnet: A composite backbone network architecture for object detection. *IEEE Transactions on Image Processing*, 31:6893–6906, 2022.
- [24] Youwei Liang, Chongjian Ge, Zhan Tong, Yibing Song, Jue Wang, and Pengtao Xie. Not all patches are what you need: Expediting vision transformers via token reorganizations. In *International Conference on Learning Representations*, 2022.
- [25] Tsung-Yi Lin, Piotr Dollár, Ross Girshick, Kaiming He, Bharath Hariharan, and Serge Belongie. Feature pyramid networks for object detection. In *Proceedings of the IEEE/CVF conference on computer vision* and pattern recognition, pages 2117–2125, 2017.
- [26] Tsung-Yi Lin, Michael Maire, Serge Belongie, James Hays, Pietro Perona, Deva Ramanan, Piotr Dollár, and C Lawrence Zitnick. Microsoft coco: Common objects in context. In *Proceedings of the European* conference on computer vision, pages 740–755, 2014.
- [27] Shiwei Liu, Tianlong Chen, Xiaohan Chen, Xuxi Chen, Qiao Xiao, Boqian Wu, Tommi Kärkkäinen, Mykola Pechenizkiy, Decebal Mocanu, and Zhangyang Wang. More convnets in the 2020s: Scaling up kernels beyond 51x51 using sparsity. arXiv preprint arXiv:2207.03620, 2022.
- [28] Ze Liu, Yutong Lin, Yue Cao, Han Hu, Yixuan Wei, Zheng Zhang, Stephen Lin, and Baining Guo. Swin transformer: Hierarchical vision transformer using shifted windows. In *Proceedings of the IEEE/CVF International Conference on Computer Vision*, pages 10012–10022, 2021.
- [29] Zhuang Liu, Hanzi Mao, Chao-Yuan Wu, Christoph Feichtenhofer, Trevor Darrell, and Saining Xie. A convnet for the 2020s. In *Proceedings of the IEEE/CVF conference on computer vision and pattern* recognition, pages 11976–11986, 2022.
- [30] Ilya Loshchilov and Frank Hutter. Decoupled weight decay regularization. In *International Conference on Learning Representations*, 2017.
- [31] Gen Luo, Yiyi Zhou, Yuxin Zhang, Xiawu Zheng, Xiaoshuai Sun, and Rongrong Ji. Feast your eyes: Mixture-of-resolution adaptation for multimodal large language models. arXiv preprint arXiv:2403.03003, 2024.
- [32] Yihao Luo, Xiang Cao, Juntao Zhang, Jingjuan Guo, Haibo Shen, Tianjiang Wang, and Qi Feng. Ce-fpn: enhancing channel information for object detection. *Multimedia Tools and Applications*, 81(21):30685– 30704, 2022.

- [33] Lingchen Meng, Hengduo Li, Bor-Chun Chen, Shiyi Lan, Zuxuan Wu, Yu-Gang Jiang, and Ser-Nam Lim. Adavit: Adaptive vision transformers for efficient image recognition. In *Proceedings of the IEEE/CVF Conference on Computer Vision and Pattern Recognition*, pages 12309–12318, 2022.
- [34] Mahyar Najibi, Bharat Singh, and Larry S Davis. Autofocus: Efficient multi-scale inference. In Proceedings of the IEEE/CVF international conference on computer vision, pages 9745–9755, 2019.
- [35] Maxime Oquab, Timothée Darcet, Théo Moutakanni, Huy Vo, Marc Szafraniec, Vasil Khalidov, Pierre Fernandez, Daniel Haziza, Francisco Massa, Alaaeldin El-Nouby, et al. Dinov2: Learning robust visual features without supervision. arXiv preprint arXiv:2304.07193, 2023.
- [36] Z Peng, L Dong, H Bao, Q Ye, and F Wei. Beit v2: Masked image modeling with vector-quantized visual tokenizers. arxiv 2022. arXiv preprint arXiv:2208.06366, 2022.
- [37] Yongming Rao, Wenliang Zhao, Benlin Liu, Jiwen Lu, Jie Zhou, and Cho-Jui Hsieh. Dynamicvit: Efficient vision transformers with dynamic token sparsification. *Advances in neural information processing systems*, 34:13937–13949, 2021.
- [38] Bharat Singh and Larry S Davis. An analysis of scale invariance in object detection snip. In *Proceedings* of the IEEE conference on computer vision and pattern recognition, pages 3578–3587, 2018.
- [39] Bharat Singh, Mahyar Najibi, and Larry S Davis. Sniper: Efficient multi-scale training. *Advances in neural information processing systems*, 31, 2018.
- [40] Andreas Steiner, Alexander Kolesnikov, Xiaohua Zhai, Ross Wightman, Jakob Uszkoreit, and Lucas Beyer. How to train your vit? data, augmentation, and regularization in vision transformers. *arXiv preprint arXiv:2106.10270*, 2021.
- [41] Mingxing Tan, Ruoming Pang, and Quoc V Le. Efficientdet: Scalable and efficient object detection. In Proceedings of the IEEE/CVF conference on computer vision and pattern recognition, pages 10781–10790, 2020.
- [42] Hugo Touvron, Matthieu Cord, Matthijs Douze, Francisco Massa, Alexandre Sablayrolles, and Herve Jegou. Training data-efficient image transformers & distillation through attention. In *International Conference on Machine Learning*, volume 139, pages 10347–10357, July 2021.
- [43] Hugo Touvron, Matthieu Cord, and Hervé Jégou. Deit iii: Revenge of the vit. In European conference on computer vision, pages 516–533. Springer, 2022.
- [44] Jingdong Wang, Ke Sun, Tianheng Cheng, Borui Jiang, Chaorui Deng, Yang Zhao, Dong Liu, Yadong Mu, Mingkui Tan, Xinggang Wang, et al. Deep high-resolution representation learning for visual recognition. *IEEE transactions on pattern analysis and machine intelligence*, 43(10):3349–3364, 2020.
- [45] Sinong Wang, Belinda Z Li, Madian Khabsa, Han Fang, and Hao Ma. Linformer: Self-attention with linear complexity. arXiv preprint arXiv:2006.04768, 2020.
- [46] Wenhai Wang, Jifeng Dai, Zhe Chen, Zhenhang Huang, Zhiqi Li, Xizhou Zhu, Xiaowei Hu, Tong Lu, Lewei Lu, Hongsheng Li, et al. Internimage: Exploring large-scale vision foundation models with deformable convolutions. In *Proceedings of the IEEE/CVF Conference on Computer Vision and Pattern Recognition*, pages 14408–14419, 2023.
- [47] Wenhai Wang, Enze Xie, Xiang Li, Deng-Ping Fan, Kaitao Song, Ding Liang, Tong Lu, Ping Luo, and Ling Shao. Pyramid vision transformer: A versatile backbone for dense prediction without convolutions. In *Proceedings of the IEEE/CVF international conference on computer vision*, pages 568–578, 2021.
- [48] Qinrou Wen, Jirui Yang, Xue Yang, and Kewei Liang. Patchdct: Patch refinement for high quality instance segmentation. In *The Eleventh International Conference on Learning Representations*, 2022.
- [49] Yuxin Wu and Kaiming He. Group normalization. In *Proceedings of the European conference on computer vision*, pages 3–19, 2018.
- [50] Chunlong Xia, Xinliang Wang, Feng Lv, Xin Hao, and Yifeng Shi. Vit-comer: Vision transformer with convolutional multi-scale feature interaction for dense predictions. In *Proceedings of the IEEE/CVF* conference on computer vision and pattern recognition, 2024.
- [51] Zhuofan Xia, Xuran Pan, Shiji Song, Li Erran Li, and Gao Huang. Vision transformer with deformable attention. In *Proceedings of the IEEE/CVF conference on computer vision and pattern recognition*, pages 4794–4803, 2022.

- [52] Tete Xiao, Yingcheng Liu, Bolei Zhou, Yuning Jiang, and Jian Sun. Unified perceptual parsing for scene understanding. In *Proceedings of the European conference on computer vision*, pages 418–434, 2018.
- [53] Yifan Xu, Zhijie Zhang, Mengdan Zhang, Kekai Sheng, Ke Li, Weiming Dong, Liqing Zhang, Changsheng Xu, and Xing Sun. Evo-vit: Slow-fast token evolution for dynamic vision transformer. In *Proceedings of the AAAI Conference on Artificial Intelligence*, volume 36, pages 2964–2972, 2022.
- [54] Xue Yang, Junchi Yan, Ziming Feng, and Tao He. R3det: Refined single-stage detector with feature refinement for rotating object. In *Proceedings of the AAAI conference on artificial intelligence*, volume 35, pages 3163–3171, 2021.
- [55] Xue Yang, Jirui Yang, Junchi Yan, Yue Zhang, Tengfei Zhang, Zhi Guo, Xian Sun, and Kun Fu. Scrdet: Towards more robust detection for small, cluttered and rotated objects. In *Proceedings of the IEEE/CVF international conference on computer vision*, pages 8232–8241, 2019.
- [56] Yuhui Yuan, Rao Fu, Lang Huang, Weihong Lin, Chao Zhang, Xilin Chen, and Jingdong Wang. Hrformer: High-resolution vision transformer for dense prediction. *Advances in Neural Information Processing Systems*, 34, 2021.
- [57] Hao Zhang, Feng Li, Shilong Liu, Lei Zhang, Hang Su, Jun Zhu, Lionel M Ni, and Heung-Yeung Shum. Dino: Detr with improved denoising anchor boxes for end-to-end object detection. In *International Conference on Learning Representations*, 2022.
- [58] Kaipeng Zhang, Zhanpeng Zhang, Zhifeng Li, and Yu Qiao. Joint face detection and alignment using multitask cascaded convolutional networks. *IEEE signal processing letters*, 23(10):1499–1503, 2016.
- [59] Tianwen Zhang, Xiaoling Zhang, and Xiao Ke. Quad-fpn: A novel quad feature pyramid network for sar ship detection. *Remote Sensing*, 13(14):2771, 2021.
- [60] Bolei Zhou, Hang Zhao, Xavier Puig, Sanja Fidler, Adela Barriuso, and Antonio Torralba. Scene parsing through ade20k dataset. In *Proceedings of the IEEE/CVF conference on computer vision and pattern* recognition, pages 633–641, 2017.
- [61] Xizhou Zhu, Weijie Su, Lewei Lu, Bin Li, Xiaogang Wang, and Jifeng Dai. Deformable detr: Deformable transformers for end-to-end object detection. In *International Conference on Learning Representations*, 2020.
- [62] Xizhou Zhu, Jinguo Zhu, Hao Li, Xiaoshi Wu, Hongsheng Li, Xiaohua Wang, and Jifeng Dai. Uniperceiver: Pre-training unified architecture for generic perception for zero-shot and few-shot tasks. In Proceedings of the IEEE/CVF Conference on Computer Vision and Pattern Recognition, pages 16804– 16815, 2022.
- [63] Zhuofan Zong, Guanglu Song, and Yu Liu. Detrs with collaborative hybrid assignments training. In Proceedings of the IEEE/CVF international conference on computer vision, pages 6748–6758, 2023.

A Detailed Training Settings for Image Classification

Detailed training settings for image classification are provided in Table 12.

B Full Detection Results

Full results of Fig. 4 are provided in Table 13.

batch size	1024		
epochs	20		
optimizer	AdamW		
weight decay	0.1		
learning rate scheduler	cosine		
initial learning rate	3e-5		
warmup epochs	5		
mixup	0.8		
cutmix	1.0		
random erasing	0		
auto augment	\checkmark		
color jitter	0.3		
label smoothing	0.1		
dropout	×		
duan nath nata	0.4 (ViT-L) / 0.2 (ViT-B) /		
drop path rate	0.05 (ViT-S, ViT-T)		
repeated aug	×		
gradient clip	×		
loss	cross entropy		

Table 12: Detailed training setting for image classification.

C Preliminary Attempt on From-scratch Pre-training

As an initial effort to extend our parameter-inverted image pyramid design to from-scratch pre-training, we design a model PIIP-B and evaluate it on ImageNet-1K [10] dataset. The specific configuration of PIIP-B is provided in Table 14(a), which is based on the principle that all the branches should have similar computational costs, *i.e.* the number of parameters is inversely proportional to the square of the resolution, while keeping the total number of parameters and FLOPs similar to ViT-B. Contrary to the experiments in Section 4.4 where the classification heads of the original pre-trained models are used, we use a branch merging module and append a linear layer with GroupNorm for Proj(.), followed by a final LayerNorm and a linear classification head.

We follow the pre-training recipe of [43] and change the number of epochs to 300. The result is provided in Table 14(b), where we observe that our three-branch model surpasses the baseline by 0.7%, demonstrating the potential of PIIP in pre-training.

Model Resolution	Decolution	#ELOD	Mask R-CNN 1 $ imes$ schedule							
	#FLOPs	AP^{b}	$\mathrm{AP}_{\mathrm{l}}^{\mathrm{b}}$	$\mathrm{AP}^\mathrm{b}_\mathrm{m}$	$\rm AP^b_s$	AP^{m}	$\mathrm{AP}_{\mathrm{l}}^{\mathrm{m}}$	$\mathrm{AP}_{\mathrm{m}}^{\mathrm{m}}$	$\mathrm{AP}^{\mathrm{m}}_{\mathrm{s}}$	
	896/672/448	176G	42.1	62.2	46.8	20.8	36.9	60.9	40.2	13.7
	1120/672/448	192G	42.7	62.3	46.9	22.7	37.9	61.2	40.9	15.4
	1344/672/448	212G	43.5	62.1	47.2	23.5	38.9	60.9	41.7	16.2
	1120/896/448	243G	43.9	62.4	47.9	24.4	38.6	60.8	41.9	16.6
PIIP-TSB	1344/896/448	263G	44.5	62.1	48.3	24.9	39.5	61.1	42.6	17.5
FIIF-13D	1568/896/448	287G	45.0	62.0	48.4	26.2	40.2	61.4	43.3	19.0
	1568/896/672	387G	45.8	62.9	49.9	27.2	40.7	62.3	44.1	19.5
	1568/1120/672	453G	46.6	63.1	50.9	28.5	41.4	62.3	45.0	20.6
	1792/1120/672	480G	46.7	63.0	50.6	29.0	41.7	62.5	45.0	20.5
	1792/1344/672	561G	46.8	62.5	50.8	30.1	42.0	62.5	45.1	21.8
	672/448/224	245G	41.1	63.6	45.8	18.4	35.3	61.5	38.4	10.7
	896/448/224	298G	43.5	63.9	47.8	21.9	37.7	62.4	41.1	14.3
	1120/448/224	367G	45.2	63.7	49.4	25.2	39.6	62.9	42.9	16.7
	1120/672/224	504G	45.8	64.7	50.0	26.1	40.3	63.3	43.8	17.4
PIIP-SBL	1120/672/448	727G	46.7	63.0	50.6	29.0	40.8	64.4	44.1	18.1
FIIF-SDL	1344/672/448	811G	47.5	65.8	51.7	27.6	42.0	64.7	45.7	19.5
	1344/896/448	1002G	48.2	66.2	52.5	28.8	42.5	65.3	46.2	20.1
	1568/896/672	1464G	49.4	66.5	53.9	30.6	43.7	64.9	47.5	22.0
	1568/1120/672	1709G	49.9	66.9	54.3	31.7	44.3	65.3	48.0	22.9
	1792/1120/672	1824G	49.9	65.9	54.3	32.0	44.6	65.4	48.3	23.1
	1344/896/672/448	755G	46.9	65.5	50.4	27.8	41.6	64.4	44.7	19.5
	1568/1120/672/448	861G	48.2	66.1	52.0	29.4	42.8	64.7	46.0	21.0
PIIP-TSBL	1568/1120/896/448	1052G	48.7	66.4	52.4	30.2	43.4	65.2	46.7	21.4
	1792/1344/896/448	1180G	49.0	65.9	52.7	30.5	43.7	65.0	47.0	22.4
	1792/1568/1120/448	1535G	49.6	65.7	53.1	32.1	44.2	65.2	47.5	22.9

Table 13: Full results of PIIP variants under different resolution configurations.

Table 14: From-scratch pre-training results on ImageNet-1K.

(a) Configuration

Module	#Layers	Embed Dim	#Heads	Resolution	#Param	#FLOPs
Branch 1	12	640	8	128	59.6M	3.8G
Branch 2	12	320	4	256	15.1M	4.3G
Branch 3	12	160	2	512	4.0M	4.9G
Interactions	12	-	-	-	21.2M	5.1G
Branch Merging	-	-	-	-	0.3M	0.2G

(b) l	Performance
-------	-------------

Model	Resolution	#Param	#FLOPs	Top-1 Acc
ViT-B (our impl.)	224	86M	17.5G	82.0
PIIP-B (ours)	512/256/128	100.3M	18.4G	82.7