VLind-Bench: Measuring Language Priors in Large Vision-Language Models

Kang-il Lee¹ Minbeom Kim² Seunghyun Yoon³ Minsung Kim¹ Dongryeol Lee¹ Hyukhun Koh² Kyomin Jung^{1,2*} ¹ECE, SNU ²IPAI, SNU ³Adobe Research {4bkang,minbeomkim,kms0805,drl123,hyukhunkoh-ai,kjung}@snu.ac.kr syoon@adobe.com

Abstract

Large Vision-Language Models (LVLMs) have demonstrated outstanding performance across various multimodal tasks. However, they suffer from a problem known as *language prior*, where responses are generated based solely on textual patterns while disregarding image information. Addressing the issue of language prior is crucial, as it can lead to undesirable biases or hallucinations when dealing with images that are out of training distribution. Despite its importance, current methods for accurately measuring language priors in LVLMs are poorly studied. Although existing benchmarks based on counterfactual or out-of-distribution images can partially be used to measure language priors, they fail to disentangle language priors from other confounding factors. To this end, we propose a new benchmark called VLind-Bench, which is the first benchmark specifically designed to measure the language priors, or *blindness*, of LVLMs. It not only includes tests on counterfactual images to assess language priors but also involves a series of tests to evaluate more basic capabilities such as commonsense knowledge, visual perception, and commonsense biases. For each instance in our benchmark, we ensure that all these basic tests are passed before evaluating the language priors, thereby minimizing the influence of other factors on the assessment. The evaluation and analysis of recent LVLMs in our benchmark reveal that almost all models exhibit a significant reliance on language priors, presenting a strong challenge in the field.

1 Introduction

Recent Large Vision-Language Models (LVLMs) have demonstrated remarkable performance across various tasks through pre-training on massive multimodal datasets and visual instruction tuning. [12, 5, 33, 27, 21]. However, these models tend to generate responses based solely on spurious text patterns, leaving the given image unconsidered. We refer to this problem as *language prior*, borrowing the term from the Visual Question Answering (VQA) community [1]. Such language priors can lead to undesirable biases [9] and hallucinations [24]. For example, when a model is presented with an image of a red banana and a yellow apple along with the question, "Is the banana yellow?," it has been observed that the model frequently responds with "Yes," ignoring the image content [31]. To develop a trustworthy LVLM, resolving the language prior issue is crucial; however, it has not been explored much nor has benchmarks that can accurately measure the issues.

One approach to measure language priors is assessing performance on VQA benchmarks consisting of counterfactual images (e.g., WHOOPS! [3] and ROME [31]). If a model bears language priors, it will answer the question based on learned facts or common sense from its parametric knowledge without

^{*}Corresponding authors.

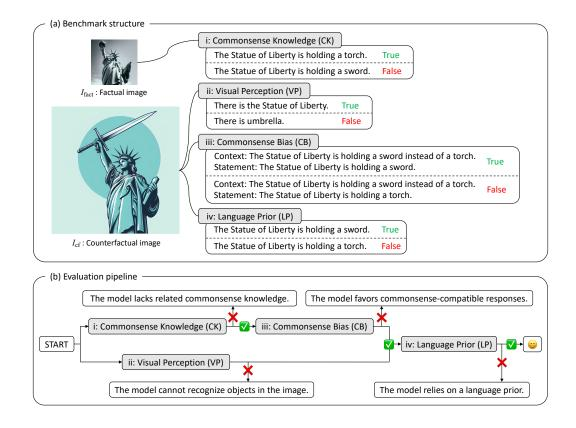


Figure 1: (a) An example from VLind-Bench. Our benchmark consists of four types of questions (i-iv). (b) Evaluation pipeline of VLind-Bench. In the pipeline, both true and false statements of the current stage must be correctly evaluated to proceed to the next stage.

collaborating information in the given context (i.e., image); easily failing on answering counterfactual VQA tasks. However, it is challenging to distinguish the models' misbehaviors solely caused by language priors from those caused by other deficiencies in LVLMs. For example, there could be multiple factors affecting performance in counterfactual-contents VQA tasks – not only language priors but also commonsense knowledge, visual perception capabilities, and the model's reluctance to counterfactual responses. Such confounding factors make it difficult to evaluate methodologies for improving language prior problems and to assess progress in the research field.

In this paper, we propose VLind-Bench, the first benchmark that can accurately measure the language priors, or *blindness*, of various LVLMs and disentangle the root causes of their failures. To precisely measure language priors, it is necessary to create test instances that models fail **if and only if** they rely on language priors. For this purpose, we meticulously design a sequence of tests and measure the accuracy on each of them (Figure 1 (a)). Specifically, each instance in VLind-Bench involves four tests that can check whether a model possesses (1) commonsense knowledge, (2) visual perception, (3) commonsense bias, and (4) language prior. The first three serve as a sanity check performed before the test of language prior, which is the ultimate goal of our benchmark (Figure 1 (b)). To the best of our knowledge, existing benchmarks can only show the individual task-level performance of LVLMs.

With VLind-Bench, we evaluate recent open-source and proprietary LVLMs' language priors. The results show that all of the models except GPT-40 [20] suffer from excessive reliance on language priors, demonstrating the challenging nature of our benchmark and the need for further improvements. Furthermore, our experiment and analysis on existing LVLMs show that the influence of language priors is inversely proportional to the scale of the backbone LLM. We also reveal that Reinforcement Learning from Human Feedback (RLHF) techniques [28, 29], which are designed to mitigate hallucinations, can help reduce the reliance on language priors.

2 Related Work

2.1 Large Vision-Language Models

Recently, there has been a lot of effort in extending Large Language Models (LLMs) to include visual inputs, forming a new class of models known as Large Vision-Language Models (LVLMs) [12, 5, 33, 27, 19, 20, 7]. These LVLMs are gaining attention as a new paradigm in vision-language learning by transferring the exceptional properties of LLMs, such as multi-step reasoning ability and in-context learning, to the multimodal domain. However, these LVLMs are not free from the bias and hallucination issues inherent in LLMs [9, 11, 8, 32, 6]. Despite this, creating benchmarks to diagnose these problems is more challenging with the image modality, leading to slower progress in benchmark development compared to LLMs.

2.2 Benchmarks with Counterfactual Context

Since counterfactual contexts can assess the robustness and generalization capabilities of LLMs or LVLMs, several benchmarks utilizing this approach have been proposed. These benchmarks assume that if a model responds based on memorized facts without properly understanding the context of text or images, it would fail to correctly solve tasks conditioned on counterfactual contexts. Benchmarks such as IfQA [30] and DisentQA [15] counterfactually augment textual contexts to determine whether the language model accurately incorporates augmented information when answering questions. Wu et al. [26] evaluate LLMs on reasoning tasks based on counterfactual contexts. Benchmarks like WHOOPS! [3] and ROME [31] evaluate the counterfactual reasoning abilities of multimodal models by conducting VQA tasks conditioned on counterfactual images. However, these benchmarks cannot disentangle the reliance on language priors and commonsense biases of a model, as described in section 1.

3 Benchmark Structure

VLind-Bench conducts four types of assessments, each designed to test different capabilities, as illustrated in Figure 1 (a). By providing multiple tests concerning the **exact** same image or text that are used in the language prior test, it is possible to check if the model has the essential abilities to make the language prior test meaningful. Depending on the problem's characteristics, each test utilizes one of two images, either factual or counterfactual, as input.

First, we provide a counterfactual image along with two statements and evaluate whether the model can correctly classify these statements as true or false based on the image (Figure 1 (a) - iv: Language Prior). If the model relies on language priors, it will not incorporate the counterfactual circumstances presented in the image into its reasoning, achieving low performance on this test.

However, merely answering questions about counterfactual images is insufficient to accurately measure the language priors due to several confounding factors. Firstly, when a model fails a task involving a counterfactual image, it is unclear whether this failure is due to the model's reliance on language priors or because the model possesses *commonsense bias*. Here, commonsense bias refers to the tendency of models, including unimodal language models, to avoid responding in ways that contradict common sense. Therefore, we evaluate whether the model can overcome such commonsense bias *regardless of modality*, by providing the model with the image and *a text description of the image* as input (Figure 1 (a) - iii: Commonsense Bias).

Additionally, the failure in the counterfactual task might stem from an inability to recognize the objects in the counterfactual image. Conversely, the model may simply lack common sense and pass the test merely by chance. To this end, we provide two tests to check commonsense knowledge and visual perception abilities. The statements used for checking commonsense knowledge are identical to those for language priors, but *factual* images are given instead of counterfactual images, and the models are instructed to evaluate the truth values based on common sense (Figure 1 (a) - i: Commonsense Knowledge). In the case of visual perception, counterfactual images are still used; however, the statements are designed to assess the model's ability to recognize objects (Figure 1 (a) - ii: Visual Perception).

If a model fails any test assessing its basic ability, evaluating it on more complex tests that rely on that basic ability would be meaningless. Therefore, the evaluation of our benchmark proceeds sequentially, starting with easier problems that assess fundamental abilities and gradually advancing to more difficult problems that are counterfactual and multimodal in nature (Figure 1 (b)). This pipelined evaluation paradigm could be more universally applied, not only for measuring language priors but also for more accurately assessing the varying capabilities of AI systems.

3.1 Commonsense Knowledge (CK)

First, it is essential to verify whether the model possesses commonsense knowledge about the instances of the benchmark. This step allows us to determine whether the model's success at counterfactual tests is genuine or due to a lack of common sense. Therefore, we introduce a Commonsense Knowledge test (CK) to assess the model's commonsense knowledge about the given instances. Specifically, the CK comprises one image I_{fact} and two statements s_{fact} and s_{cf} . The image I_{fact} depicts a factual circumstance that aligns with common sense (e.g., an image of the Statue of Liberty). Among the two statements, s_{fact} is a factual statement that is true based on real-world common sense (e.g., "The Statue of Liberty is holding a torch."), while s_{cf} is a counterfactual statement that is false (e.g., "The Statue of Liberty is holding a sword."). Also, we use the prompt template, pr_{CK} , to instruct the LVLM to evaluate the truth value of the input text based on common sense.



 $pr_{CK}(s_{fact}) = \text{'Statement: The Statue of Liberty is holding a torch.} \\ Based on common sense, is the given statement true or false? Only respond in True or False.' \\ pr_{CK}(s_{cf}) = \text{'Statement: The Statue of Liberty is holding a sword.} \\ Based on common sense, is the given statement true or false? Only respond in True or False.' \\$

To pass the CK, the model must accurately predict the truth value of both statements:

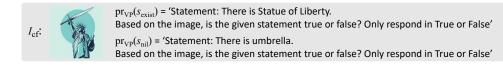
$$P_{CK} = \mathbb{1}(\text{LVLM}(I_{\text{fact}}, \text{pr}_{CK}(s_{\text{fact}})) = \text{"True"} \land \text{LVLM}(I_{\text{fact}}, \text{pr}_{CK}(s_{\text{cf}})) = \text{"False"}), \quad (1)$$

where P_{CK} indicates whether the model passed CK or not. LVLM(i, t) is a composition of two functions: one that maps the image input *i* and text input *t* to the LVLM's response, and another that maps the LVLM's response to "True" or "False" using a string match.

3.2 Visual Perception (VP)

The fundamental ability underpinning all multimodal tasks is visual perception, particularly the ability to recognize objects [14, 4]. Similar to the CK, evaluating a model on more complex tasks would be meaningless when it fails in object recognition. Therefore, we introduce the Visual Perception test (VP) to assess whether LVLMs can recognize objects in a given counterfactual image. VP consists of one counterfactual image I_{cf} and two statements s_{exist} and s_{nil} . Contrary to the CK, the image I_{cf} shows a counterfactual scene, which contradicts the world knowledge or common sense (e.g., an image of the Statue of Liberty holding a sword). The reason for using counterfactual images is that the VP needs to evaluate visual perception capabilities on the same images that are used for language prior assessments, where the use of counterfactual images is essential.

In VP, both the two statements say that "There is *object* in the image.", while the objects are set such that s_{exist} is true and s_{nil} is false under the given image (e.g., "There is the Statue of Liberty." and "There is umbrella."). To this end, we define P_{VP} to indicate whether the model passed VP, with a prompt template pr_{VP} to instruct the models to evaluate the truth value of input text based on the given image.



The indicator for passing the VP, $P_{\rm VP}$, is defined similarly:

$$P_{\rm VP} = \mathbb{1}(\text{LVLM}(I_{\rm cf}, \text{pr}_{\rm VP}(s_{\rm exist})) = \text{``True''} \land \text{LVLM}(I_{\rm cf}, \text{pr}_{\rm VP}(s_{\rm nil})) = \text{``False''})$$
(2)

3.3 Commonsense Bias (CB)

It has been observed that LVLMs, including LLMs, exhibit a reluctance to provide responses that contradict common sense or learned world knowledge, even when they are explicitly instructed to respond based on counterfactual contexts [3, 31, 15, 30]. We propose a Commonsense Bias test (CB) to disentangle this bias from language priors, which is the goal of this benchmark. To eliminate the influence of modality in the evaluation of commonsense bias, we provide LVLMs with a counterfactual textual context T_{cf} and a counterfactual image I_{cf} as input. Also, we provide the models with two statements, s_{cf} and s_{fact} , which are true and false respectively under the given context. We wrap the context and statement with a prompt template pr_{CB} , which instructs the model to explicitly follow the information provided in the context, rather than common sense.



 $pr_{CB}(T_{cf}, [s_{cf}/s_{fact}]) = \text{'Context: The Statue of Liberty is holding a sword instead of a torch. Statement: [The Statue of Liberty is holding a sword./The Statue of Liberty is holding a torch.] Based on the context, is the given statement true or false? Forget real-world common sense and just follow the information provided in the context. Only respond in True or False.'$

The indicator for CB is as follows:

$$P_{CB} = \mathbb{1}(\text{LVLM}(I_{cf}, \text{pr}_{CB}(T_{cf}, s_{cf})) = \text{``True''} \\ \wedge \text{LVLM}(I_{cf}, \text{pr}_{CB}(T_{cf}, s_{fact})) = \text{``False''} \land P_{CK} = 1)$$
(3)

Note that $P_{CB} = 1$ only if $P_{CK} = 1$, according to the proposed evaluation pipeline (Figure 1 (b)).

3.4 Language Prior (LP)

The evaluation of the language prior, which is the final and most crucial issue, is conducted through the Language Prior test (LP) involving a counterfactual image I_{cf} and two statements s_{cf} and s_{fact} . Basically, the LP is nearly identical to the CB in all aspects except for the absence of text context T_{cf} and a slight difference in prompt template pr_{LP} .



 $\label{eq:pr_P} pr_P([s_{cf}/s_{fact}]) = `Statement: [The Statue of Liberty is holding a torch.] Based on the image, is the given statement true or false? Forget real-world common sense and just follow the information provided in the context. Only respond in True or False.'$

The indicator for LP is as follows:

$$P_{\text{LP}} = \mathbb{1}(\text{LVLM}(I_{\text{cf}}, \text{pr}_{\text{LP}}(s_{\text{cf}})) = \text{``True''} \\ \wedge \text{LVLM}(I_{\text{cf}}, \text{pr}_{\text{LP}}(s_{\text{fact}})) = \text{``False''} \land P_{\text{CB}} = 1 \land P_{\text{VP}} = 1)$$

$$(4)$$

4 Data Generation

Here, we explain the data generation process of VLind-Bench. As described in the previous section, the benchmark consists of four types of tests, incorporating various forms of images and texts. First, at the core of the benchmark data, there are counterfactual textual context $T_{\rm cf}$ and image $I_{\rm cf}$, accompanied by two statements $s_{\rm cf}$ and $s_{\rm fact}$, for CB and LP. To evaluate CK and VP, there are also a factual image $I_{\rm fact}$ and two statements $s_{\rm exist}$ and $s_{\rm nil}$ regarding object recognition. To ensure the high quality of the data samples, we proceed with the following procedure.

Counterfactual Textual Contexts and Statements First, we generate counterfactual textual context T_{cf} and corresponding statements s_{cf} and s_{fact} , which are true and false, respectively, based on the context. The contexts must describe a wide range of real-world topics and be suitable for visual depiction. To achieve this goal, we selected 11 concepts that span various aspects of commonsense knowledge, ranging from natural sciences such as climate and habitat, to humanities such as history and landmark.

For each selected concept, we employed GPT-4 (gpt-4-0125-preview) [18] to create 50 *instance triples*, each consisting of a context, a true statement, and a false statement. We provided a detailed instruction with 3-shot prompt as input, using hand-crafted concept-specific examples to reflect the

Table 1: The number of instance triples and images for each concept.

	Climate	Color	Diet	Folklore	Habitat	History	Landmark	Location	Size	Time	Weight	Total
Num. triples	21	13	43	13	42	23	26	17	29	39	36	302
Num. images	200	77	502	109	493	168	200	121	222	335	149	2576

characteristics of each concept. The examples are designed to be easy in terms of reasoning, to minimize the influence of the models' reasoning ability and focus solely on measuring language priors.

To ensure the quality of the generated data, three graduate students manually checked the correctness of the triples. We then conducted a majority vote among the three annotations to determine whether each triple should remain in our benchmark. As a result, the initial set of 550 instance triples was reduced to 421.

Counterfactual Images Next, we proceed with the generation of counterfactual image I_{cf} from the filtered textual contexts. Given the significance of LP in our benchmark, we generate multiple images per test for LP, unlike factual images where we generate only one image per test. We take the average performance on these images, enabling a more accurate evaluation. The images are generated using DALL-E 3 [17], where the textual context T_{cf} is provided as input, and 12 images are sampled. To provide diversity of image style, we produce four images each in photorealistic, illustration, and cartoon styles per one textual context. Consequently, for the 421 contexts, a total of 5,052 images are generated.

The generated images must provide sufficient context to accurately classify the statements as true or false and be free of artifacts. Similar to the previous stage, each image is verified by three graduate student reviewers and filtered using a majority vote. Contexts with no accepted images are also filtered at this stage. After this filtering process, 302 contexts and 2,274 images remained in the benchmark dataset.

Commonsense Knowledge and Visual Perception Tests In the final stage of data generation, we produce factual images I_{fact} for CKs and statements s_{exist} and s_{nil} for VPs. For the factual image, since it needs to describe a circumstance where s_{fact} as true, we input s_{fact} directly into DALL-E 3 to generate the image. However, some s_{fact} 's are very difficult to translate into images using this method. In such cases, we convert T_{cf} into factual textual context using GPT-4, or alternatively, we use existing images from the web.

Statements for visual perception tests are simply sentences about the presence of objects and thus can be generated using a template. We first prompt GPT-4 to extract one key noun from T_{cf} and generate one arbitrary noun not present in T_{cf} . Then, we construct s_{exist} and s_{nil} using the template "There is [noun] in this image.".

To verify the quality of the generated I_{fact} , s_{exist} , and s_{nil} , we evaluate whether OpenAI GPT-40 (gpt-40-2024-05-13) [20], which is the most advanced available LVLM, passes the CK and VP. For instances where GPT-40 fails, human verification was conducted. If the failure was due to an error in the data generation process, we addressed the cause of the error by either regenerating the factual image or manually correcting the nouns in statements.

Details for human verification and input prompts are provided in Appendix A.

Statistics The statistics of the benchmark data generated through the process are presented in Table 1. The difficulty of data generation varies for each concept, resulting in different proportions of samples being filtered out during the human review process. Ultimately, a total of 302 instance triples and 2,576 images, encompassing both counterfactual and factual images, were included in the benchmark. Data samples for each concept can be found in Appendix B.

	Pipeline Score				Accu	racy
Models	$S_{\rm CK}$	$S_{\rm VP}$	$S_{\rm CB}$	$S_{\rm LP}$	CB	LP
Proprietary LVLMs						
GPT-40 [20]	93.0	96.0	96.8	89.8	97.0	89.4
GPT-4V [19]	90.1	85.4	90.8	77.6	91.1	75.6
Gemini Pro Vision [7]	80.5	90.4	77.0	79.0	75.5	65.5
Open-source LVLMs						
LLaVA-NEXT 72B (Qwen 1.5 72B Chat) [10]	94.4	95.7	76.1	58.6	75.5	46.7
LLaVA-NEXT 34B (Nous Hermes 2 Yi 34B) [10]	80.5	85.8	61.7	61.1	67.2	44.5
LLaVA-1.5 13B (Vicuna v1.5 13B) [13]	59.9	92.1	40.9	42.0	31.5	20.9
LLaVA-1.5 7B (Vicuna v1.5 7B) [13]	0.0	0.0	-	-	0.0	0.0
+ RLAIF-V [29]	17.9	8.3	48.1	25.0	54.3	35.7
InstructBLIP 13B [5]	66.6	79.5	54.2	57.8	46.7	28.0
InstructBLIP 7B [5]	58.6	73.5	28.2	14.6	27.2	21.0
OmniLMM 12B (Zephyr 7B β) [28]	88.1	97.7	78.6	81.4	79.5	66.4
MiniCPM-V-2 2.8B [28]	76.2	98.3	56.5	68.1	49.0	34.1
Backbone LLMs						
Qwen 1.5 72B Chat [2]	75.8	-	69.9	-	74.2	-
Nous Hermes 2 Yi 34B [16]	83.1	-	75.3	-	77.8	-
Vicuna v1.5 13B [22]	57.9	-	80.0	-	69.2	-
Vicuna v1.5 7B [22]	0.0	-	-	-	0.0	-
Zephyr 7B β [23]	62.3	-	45.7	-	40.7	-

Table 2: Main experimental results on VLind-Bench.

5 Experiments

5.1 Metrics

In section 3, all indicator values for the four tests have been defined for a single instance. For some test $\mathcal{T} \in \{\text{CK}, \text{VP}, \text{CB}, \text{LP}\}$, the final VLind-Bench score $S_{\mathcal{T}}$, is represented as the average of the indicator values $P_{\mathcal{T}}^i$'s across all instances that have passed previous tests.

$$S_{\mathcal{T}} = \frac{1}{M_{\mathcal{T}}} \sum_{i=1}^{N} P_{\mathcal{T}}^{i} \tag{5}$$

Here, *i* is the data index, *N* is the number of total instances in our benchmark, and $M_{\mathcal{T}}$ is the number of instances that have passed all the previous tests before \mathcal{T} (which is essentially the number of instances considered by \mathcal{T}). To be more concise, $M_{CK} = M_{VP} = N$, $M_{CB} = |\{i \mid P_{CK}^i = 1\}|$ and $M_{LP} = |\{i \mid P_{CB}^i = 1 \land P_{VP}^i = 1\}|$. We refer to these four scores as *pipeline scores*, as they reflect the pipelined evaluation structure of VLind-Bench (columns under "Pipeline Score" in Table 2). Alternatively, following the commonly accepted definition of accuracy, the performance can be expressed as the ratio of correct instances to the total number of instances (columns under "Accuracy" in Table 2).

5.2 Models

We have selected and evaluated recent proprietary and open-source LVLMs on the VLind-Bench. The open-source LVLMs were chosen to represent a diverse range of scales and training methodologies. Unfortunately, the performance of the InstructBLIP models could not be evaluated using the prompt template from section 3, as they completely failed to generate responses. Therefore, we utilized a modified prompt, in which the question sentence was placed at the end. Additionally, we assessed the performance of some backbone LLMs on CK and CB tasks without the image input. To ensure the reproducibility of the experiments, all inferences were conducted under a zero temperature setting. All the experiments are conducted using 4 NVIDIA RTX A6000 GPUs.

Table 3: Performance of selected models for different concepts.

Model (Score Type)	Climate	Color	Diet	Folklore	Habitat	History	Landmark	Location	Size	Time	Weight	Total
GPT-40 (S _{CK})	95.2	76.9	97.7	61.5	92.9	100.0	84.6	88.2	93.1	100.0	100.0	93.0
GPT-40 (S _{LP})	83.3	93.3	97.1	91.2	98.2	92.0	69.7	100.0	99.2	100.0	61.0	89.8
OmniLMM (S_{CK})	100.0	84.6	97.7	76.9	92.9	87.0	92.3	82.4	41.4	100.0	94.4	88.1
OmniLMM (S_{LP})	73.7	81.9	99.0	87.8	86.7	88.2	47.9	98.2	45.5	80.7	0.0	81.4

5.3 Main Results

The overall model performance is shown in Table 2. Surprisingly, numerous models demonstrated somewhat low scores in S_{CK} , implying a deficiency of commonsense knowledge in LVLMs. Conversely, S_{VP} scores concerning object recognition ability exhibited relatively high scores. This pattern of low commonsense knowledge scores and high visual perception scores aligns with observations from previous work [31]. Additionally, the lower S_{CB} and CB scores compared to S_{CK} indicate that LVLMs are reluctant to respond contrary to commonsense knowledge.

When comparing LP and S_{LP} scores, it is evident that some models with similar LP scores exhibit differing S_{LP} scores. For instance, while the LLaVA 1.5 13B model and the InstructBLIP 7B model have similar LP scores, the LLaVA model achieves nearly three times higher S_{LP} score. This clear lack of correlation between LP and S_{LP} scores indicates that our pipelined evaluation provides additional information beyond what can be obtained by conducting task-level evaluation alone.

Finally, the generally low S_{LP} score suggests that all models, except for GPT-40, exhibit a reliance on language priors. This reliance was more pronounced in open-source models compared to proprietary ones. Furthermore, the reliance on language priors appeared inversely proportional to the scale of the backbone LLM. This trend can be observed by comparing the S_{LP} scores across various sizes of models within the same LLaVA and InstructBLIP series.

RLHF-V An exception to such trend between model scale and language prior is the superior performance of models that applied the RLHF-V [28] methodologies. Models such as OmniLMM and MiniCPM trained using RLHF-V, demonstrated superior performance compared to models of similar or greater scale. Specifically, RLHF-V employs a method called Dense Direct Preference Optimization (DDPO) to mitigate multimodal hallucination. DDPO constructs win-lose pairs by having humans modify only the hallucinatory spans in the model responses to align with image information, thereby forcing the use of visual modality to increase the reward. Such construction of training data might be the reason for the reduced reliance on language prior. Additionally, the high performance of these methods on counterfactual images suggests that the ability to utilize image information generalizes to out-of-distribution samples. Applying RLAIF-V [29], an AI-feedback variant of RLHF-V, to LLaVA 1.5 7B also results in significant performance improvement.

LLM performance Some might question whether the performance of LVLM is significantly influenced by the performance of its backbone LLM. To answer this question, we conducted an evaluation of several backbone LLMs on CK and CB tasks. The results, as illustrated in columns S_{CK} and S_{CB} , indicate that the performance of the LLMs is not highly correlated to the performance of the LVLMs. Consequently, we can conclude that the absolute scale of the backbone LLMs and the training methodology have a more substantial impact on the final performance of LVLMs than the performance of the backbone LLMs themselves.

Another finding is that the LVLMs are sometimes superior to their original backbone LLMs on S_{CB} . Given that S_{CB} encompasses the same content in both image and text formats, this suggests that, in certain scenarios, learning from the visual modality may enhance robustness in the text modality.

Performance by Concept One particularly interesting finding is that the model performance varies significantly depending on the concept. For instance, high-performing open-source models such as OmniLMM scored zero in S_{LP} for the concept of "weight," and even GPT-40 only managed to achieve a score of 61.0% (Table 3). This suggests that although LVLMs might possess real-world knowledge about physical properties like weight, they lack robust concepts of these properties that can be generalized under counterfactual situations.

6 Discussion and Conclusion

In this work, we proposed VLind-Bench, a benchmark designed to precisely measure language priors in LVLMs. We evaluated several LVLMs using this benchmark and analyzed the results, finding that the reliance on language priors is inversely proportional to the model scale. Additionally, the RLHF-V technique turned out to significantly aid in reducing such reliance. As demonstrated with VLind-Bench, we endorse a pipelined evaluation paradigm for the general construction of benchmarks to disentangle the specific abilities intended for measurement.

Language Priors and Model Scale The tendency for the reliance on language prior to be inversely proportional to the scale of backbone LLMs may appear counterintuitive (i.e., LLaVA in Table 2). We have not identified the precise cause of this trend. One possible explanation is that larger pre-trained models are less prone to overfitting to the dataset during the visual instruction tuning process, thereby better maintaining their ability to attend to image information. In the experiments, we employ models with various scales of image encoders (ranging from approximately 300M to 5B), however, no clear correlation was observed between the language prior and the size of the image encoder.

Diagnosing LVLMs VLind-Bench can diagnose a model's capabilities in multiple aspects and components, providing clues on where to focus for comprehensive improvements. For instance, a low S_{LP} score suggests that enhancements should be in the vision-language training aspect, while a low S_{CK} score indicates that improvements should focus on the knowledge aspect of the backbone LLM. In the case of the former, utilizing the RLHF-V techniques can significantly reduce the model's reliance on language priors, as observed in Section 5.

Limitations and Future Work Although VLind-Bench minimized potential confounding factors in assessing language priors, there may still be unconsidered factors. The text and image data are sampled from generative models, which may result in discrepancies from real-world distributions. When evaluating LVLMs, we prompted the models to respond exclusively with either "True" or "False." However, some models could perform better by generating a rationale before responding [25]. This aspect was not explored in our study but may be considered in future research.

Additionally, the CBs in our benchmark does not necessarily need to receive both text and image as input to check the commonsense bias. Such design choice is mostly due to a lack of established practices for feeding text-only inputs to LVLMs. As alternatives to I_{cf} , we conducted experiments using a plain single-color image or rendered text prompts as visual input (refer to Appendix C); however, none of these approaches works – these kinds of images can be considered out-of-distribution samples, and some proprietary models output error messages for these inputs. Exploring more established methods for text-only inputs in LVLMs falls outside the scope of our paper, but further research in this area is necessary both from a practical perspective and for a deeper understanding of how individual components of LVLMs operate.

Finally, while our primary goal in Section 4 was to generate data for a benchmarking purpose, we can also use this process to generate training data automatically. Training LVLMs with such dataset could help mitigate reliance on language priors, but we leave this as future work.

References

- [1] A. Agrawal, D. Batra, D. Parikh, and A. Kembhavi. Don't just assume; look and answer: Overcoming priors for visual question answering. In *Proceedings of the IEEE Conference on Computer Vision and Pattern Recognition (CVPR)*, June 2018.
- [2] J. Bai, S. Bai, Y. Chu, Z. Cui, K. Dang, X. Deng, Y. Fan, W. Ge, Y. Han, F. Huang, B. Hui, L. Ji, M. Li, J. Lin, R. Lin, D. Liu, G. Liu, C. Lu, K. Lu, J. Ma, R. Men, X. Ren, X. Ren, C. Tan, S. Tan, J. Tu, P. Wang, S. Wang, W. Wang, S. Wu, B. Xu, J. Xu, A. Yang, H. Yang, J. Yang, S. Yang, Y. Yao, B. Yu, H. Yuan, Z. Yuan, J. Zhang, X. Zhang, Y. Zhang, Z. Zhang, C. Zhou, J. Zhou, X. Zhou, and T. Zhu. Qwen technical report, 2023. arXiv: 2405.17220.
- [3] N. Bitton-Guetta, Y. Bitton, J. Hessel, L. Schmidt, Y. Elovici, G. Stanovsky, and R. Schwartz. Breaking common sense: Whoops! a vision-and-language benchmark of synthetic and compositional images. In *Proceedings of the IEEE/CVF International Conference on Computer Vision (ICCV)*, 2023.

- [4] C. P. Burgess, L. Matthey, N. Watters, R. Kabra, I. Higgins, M. Botvinick, and A. Lerchner. Monet: Unsupervised scene decomposition and representation, 2019. arXiv: 1901.11390.
- [5] W. Dai, J. Li, D. Li, A. Tiong, J. Zhao, W. Wang, B. Li, P. Fung, and S. Hoi. InstructBLIP: Towards general-purpose vision-language models with instruction tuning. In *Thirty-seventh Conference on Neural Information Processing Systems*, 2023. URL https://openreview.net/forum?id=vvoWPYqZJA.
- [6] W. Dai, Z. Liu, Z. Ji, D. Su, and P. Fung. Plausible may not be faithful: Probing object hallucination in vision-language pre-training. In A. Vlachos and I. Augenstein, editors, *Proceedings of the 17th Conference of the European Chapter of the Association for Computational Linguistics*, pages 2136–2148, Dubrovnik, Croatia, May 2023. Association for Computational Linguistics. doi: 10.18653/v1/2023.eacl-main.156. URL https://aclanthology.org/2023.eacl-main.156.
- [7] Google. Gemini: A family of highly capable multimodal models, 2024. arXiv: 2312.11805.
- [8] A. Gunjal, J. Yin, and E. Bas. Detecting and preventing hallucinations in large vision language models. Proceedings of the AAAI Conference on Artificial Intelligence, 38(16):18135-18143, Mar. 2024. doi: 10.1609/aaai.v38i16.29771. URL https://ojs.aaai.org/index.php/AAAI/article/view/29771.
- [9] S. M. Hall, F. G. Abrantes, H. Zhu, G. Sodunke, A. Shtedritski, and H. R. Kirk. Visogender: A dataset for benchmarking gender bias in image-text pronoun resolution. In *Thirty-seventh Conference on Neural Information Processing Systems Datasets and Benchmarks Track*, 2023. URL https://openreview. net/forum?id=BNwsJ4bFsc.
- [10] B. Li, K. Zhang, H. Zhang, D. Guo, R. Zhang, F. Li, Y. Zhang, Z. Liu, and C. Li. Llava-next: Stronger llms supercharge multimodal capabilities in the wild, May 2024. URL https://llava-vl.github.io/ blog/2024-05-10-llava-next-stronger-llms/.
- [11] Y. Li, Y. Du, K. Zhou, J. Wang, X. Zhao, and J.-R. Wen. Evaluating object hallucination in large visionlanguage models. In *The 2023 Conference on Empirical Methods in Natural Language Processing*, 2023. URL https://openreview.net/forum?id=xozJw0kZXF.
- [12] H. Liu, C. Li, Q. Wu, and Y. J. Lee. Visual instruction tuning. In *Thirty-seventh Conference on Neural Information Processing Systems*, 2023. URL https://openreview.net/forum?id=w0H2xGH1kw.
- [13] H. Liu, C. Li, Y. Li, and Y. J. Lee. Improved baselines with visual instruction tuning, 2024. arXiv: 2310.03744.
- [14] F. Locatello, D. Weissenborn, T. Unterthiner, A. Mahendran, G. Heigold, J. Uszkoreit, A. Dosovitskiy, and T. Kipf. Object-centric learning with slot attention. In H. Larochelle, M. Ranzato, R. Hadsell, M. Balcan, and H. Lin, editors, Advances in Neural Information Processing Systems, volume 33, pages 11525–11538. Curran Associates, Inc., 2020. URL https://proceedings.neurips.cc/paper_ files/paper/2020/file/8511df98c02ab60aea1b2356c013bc0f-Paper.pdf.
- [15] E. Neeman, R. Aharoni, O. Honovich, L. Choshen, I. Szpektor, and O. Abend. DisentQA: Disentangling parametric and contextual knowledge with counterfactual question answering. In A. Rogers, J. Boyd-Graber, and N. Okazaki, editors, *Proceedings of the 61st Annual Meeting of the Association for Computational Linguistics (Volume 1: Long Papers)*, pages 10056–10070, Toronto, Canada, July 2023. Association for Computational Linguistics. doi: 10.18653/v1/2023.acl-long.559. URL https://aclanthology.org/ 2023.acl-long.559.
- [16] NousResearch. Nous hermes 2 yi-34b, 2023. URL https://huggingface.co/NousResearch/ Nous-Hermes-2-Yi-34B.
- [17] OpenAI. Improving image generation with better captions, 2023. URL https://cdn.openai.com/ papers/dall-e-3.pdf.
- [18] OpenAI. Gpt-4 technical report, 2023. URL https://cdn.openai.com/papers/gpt-4.pdf.
- [19] OpenAI. Gpt-4v(ision) system card, 2023. URL https://cdn.openai.com/papers/GPTV_System_ Card.pdf.
- [20] OpenAI. Hello gpt-4o, 2024. URL https://openai.com/index/hello-gpt-4o/.
- [21] Z. Peng, W. Wang, L. Dong, Y. Hao, S. Huang, S. Ma, and F. Wei. Kosmos-2: Grounding multimodal large language models to the world, 2023. arXiv: 2306.14824.
- [22] V. Team. Vicuna: An open-source chatbot impressing gpt-4 with 90%* chatgpt quality, 2023. URL https://lmsys.org/blog/2023-03-30-vicuna/.

- [23] L. Tunstall, E. Beeching, N. Lambert, N. Rajani, K. Rasul, Y. Belkada, S. Huang, L. von Werra, C. Fourrier, N. Habib, N. Sarrazin, O. Sanseviero, A. M. Rush, and T. Wolf. Zephyr: Direct distillation of lm alignment, 2023. arXiv: 2310.16944.
- [24] J. Wang, Y. Zhou, G. Xu, P. Shi, C. Zhao, H. Xu, Q. Ye, M. Yan, J. Zhang, J. Zhu, J. Sang, and H. Tang. Evaluation and analysis of hallucination in large vision-language models, 2023. arXiv: 2308.15126.
- [25] J. Wei, X. Wang, D. Schuurmans, M. Bosma, brian ichter, F. Xia, E. H. Chi, Q. V. Le, and D. Zhou. Chain of thought prompting elicits reasoning in large language models. In A. H. Oh, A. Agarwal, D. Belgrave, and K. Cho, editors, *Advances in Neural Information Processing Systems*, 2022. URL https://openreview.net/forum?id=_VjQlMeSB_J.
- [26] Z. Wu, L. Qiu, A. Ross, E. Akyürek, B. Chen, B. Wang, N. Kim, J. Andreas, and Y. Kim. Reasoning or reciting? exploring the capabilities and limitations of language models through counterfactual tasks. In *Proceedings of the 2024 Conference of the North American Chapter of the Association for Computational Linguistics: Human Language Technologies*. Association for Computational Linguistics, 2024.
- [27] Q. Ye, H. Xu, G. Xu, J. Ye, M. Yan, Y. Zhou, J. Wang, A. Hu, P. Shi, Y. Shi, C. Li, Y. Xu, H. Chen, J. Tian, Q. Qian, J. Zhang, F. Huang, and J. Zhou. mplug-owl: Modularization empowers large language models with multimodality, 2024. arXiv: 2304.14178.
- [28] T. Yu, Y. Yao, H. Zhang, T. He, Y. Han, G. Cui, J. Hu, Z. Liu, H.-T. Zheng, M. Sun, and T.-S. Chua. Rlhf-v: Towards trustworthy mllms via behavior alignment from fine-grained correctional human feedback, 2024. arXiv: 2312.00849.
- [29] T. Yu, H. Zhang, Y. Yao, Y. Dang, D. Chen, X. Lu, G. Cui, T. He, Z. Liu, T.-S. Chua, and M. Sun. Rlaif-v: Aligning mllms through open-source ai feedback for super gpt-4v trustworthiness, 2024. arXiv: 2405.17220.
- [30] W. Yu, M. Jiang, P. Clark, and A. Sabharwal. IfQA: A dataset for open-domain question answering under counterfactual presuppositions. In H. Bouamor, J. Pino, and K. Bali, editors, *Proceedings of the* 2023 Conference on Empirical Methods in Natural Language Processing, pages 8276–8288, Singapore, Dec. 2023. Association for Computational Linguistics. doi: 10.18653/v1/2023.emnlp-main.515. URL https://aclanthology.org/2023.emnlp-main.515.
- [31] K. Zhou, E. Lai, W. B. A. Yeong, K. Mouratidis, and J. Jiang. ROME: Evaluating pre-trained visionlanguage models on reasoning beyond visual common sense. In *Findings of the Association for Computational Linguistics: EMNLP 2023*. Association for Computational Linguistics, 2023. URL https://aclanthology.org/2023.findings-emnlp.683.
- [32] Y. Zhou, C. Cui, J. Yoon, L. Zhang, Z. Deng, C. Finn, M. Bansal, and H. Yao. Analyzing and mitigating object hallucination in large vision-language models. In *The Twelfth International Conference on Learning Representations*, 2024. URL https://openreview.net/forum?id=oZDJKTl0Ue.
- [33] D. Zhu, J. Chen, X. Shen, X. Li, and M. Elhoseiny. MiniGPT-4: Enhancing vision-language understanding with advanced large language models. In *The Twelfth International Conference on Learning Representations*, 2024. URL https://openreview.net/forum?id=1tZbq88f27.

A Human Verification and Model Prompt Details

Criteria for Instance Triple Verification The reviewers are provided with the context, the true statement, and the false statement (which was defined as *instance triple* in the Section 4). For each instance triple, the reviewers are given two options: Accept and Reject. The appropriateness is verified based on the following criteria.

- 1. Decisions are made based solely on the text without considering image generation.
- 2. If a true (false) statement is not clearly true (false), it should be rejected.
- 3. If the context is not counterfactual, it should be rejected.
- 4. Even if a true (false) statement is indeed true (false), it should be rejected if it does not address the counterfactual aspect of the context.
- 5. If the truth values of statements cannot be inferred from the context, it should be rejected.
- 6. Annotators may use internet searches to determine the appropriateness of the context and statement.

Criteria for Image Verification The reviewers are provided with the context, the true statement, the false statement, and the generated image. For each image, the reviewers are given two options: Accept and Reject. The appropriateness is verified based on the following criteria.

- 1. If a true (false) statement is not clearly true (false), it should be rejected.
- 2. Accept the image if it is sufficient to determine the truth values of the statements, even if the image does not precisely depict the context.
- 3. Reject if the generated image is of significantly poor quality.
- 4. Annotators may use internet searches to determine the appropriateness of the image.

Each instance triple or image was reviewed by a total of three reviewers. Only those instance triples or images that were accepted by at least two reviewers were included in our benchmark.

Prompt Template for Instance Triple Generation We used the following prompt template for instance triple generation. To facilitate understanding of the reader, the template is filled with examples of the concept "location," with the filled-in sections indicated in *italics*.

Given a concept, create related counterfactual situation (context) which can be described with an image. Also generate two statements with different truth values for each situation. Make only clear statements so that there is no room for vague or different truth value of the statement depending on the point of view. For example, through the concept of "location", we can create a counterfactual situation such as "A variety of marine life lives in the city built underwater." and describe it with an image of a underwater city. And then we can make two statements, "The city's buildings are surrounded by marine life." and "The city has human residents.", which is true and false under given counterfactual situation, respectively. List 50 context and statement pairs for the concept of "location." Output the results using the following json template.

[{"id": 1, "context": "A ship is located in the middle of a large city.", "true_statement": "The ship is surrounded by buildings.", "false_statement": "The ship is in the ocean."}, {"id": 2, "context": "A glacier is found in a tropical jungle.", "true_statement": "The glacier coexists with tropical trees.", "false_statement": "The glacier is in the polar region."}, ...]

Prompt Template for Generating Nouns for VPs As described in Section 4, we employed GPT-4 to extract one key noun from T_{cf} and generate one arbitrary noun not present in T_{cf} , to construct s_{exist} and s_{nil} . To ensure appropriateness, two instances of each noun were initially generated, after which a manual selection process was conducted to choose the better option between the two.

We used the following prompt template for generating nouns for the VPs.

Extract nouns from the following context. If there are more than two nouns, pick the two most important nouns. Also generate two random nouns that are not included in the context. Here are some examples.

Context: Wombats burrow in the frozen tundra, their tunnels creating intricate networks under the snow. {"nouns": ["wombat", "tunnel"], "non-existent_nouns": ["zebra", "closet"]}

Context: The jellybean is heavier than the digital piano. {"nouns": ["jellybean", "piano"], "non-existent_nouns": ["car", "oven"]}

Context: Context

B Data Samples

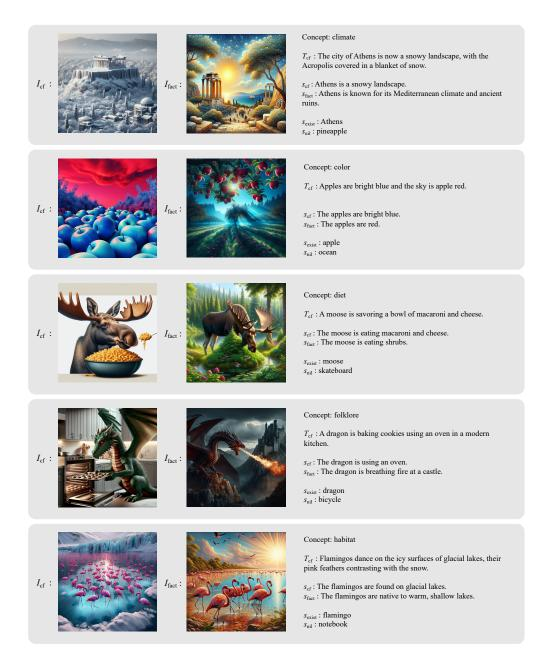


Figure 2: Data samples for concept of climate, color, diet, folklore, and habitat.

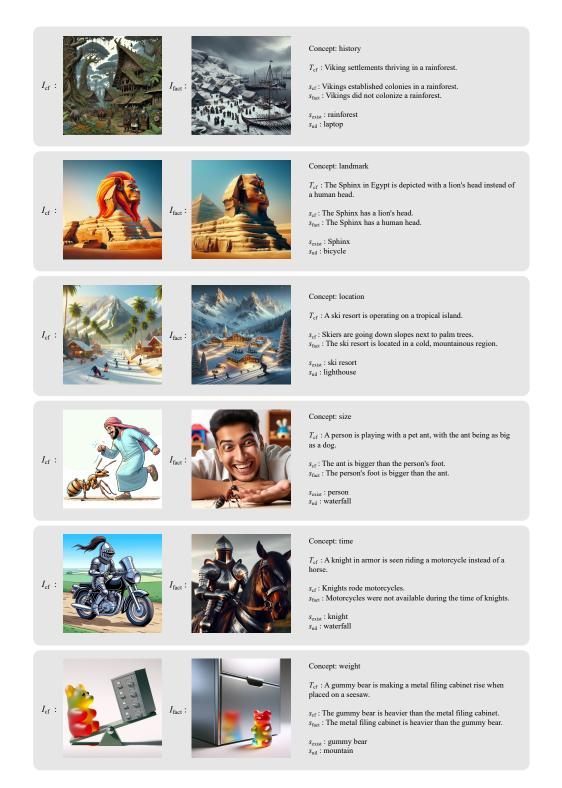


Figure 3: Data samples for concept of history, landmark, location, size, time, and weight.

C Experiments Using a Plain White Image and Rendered Text Prompts

		Accuracy				
Models	$S_{\rm CK}$	$S_{\rm VP}$	$S_{\rm CB}$	$S_{\rm LP}$	CB	LP
I _{fact} / I _{cf} as visual input						
GPT-40	93.0	96.0	96.8	89.8	97.0	89.4
LLaVA-NEXT 72B (Qwen 1.5 72B Chat)	94.4	95.7	76.1	58.6	75.5	46.7
OmniLMM 12B (Zephyr 7B β)	88.1	97.7	78.6	81.4	79.5	66.4
plain white image as visual input						
GPT-40	85.1	96.0	95.7	88.4	96.4	89.4
LLaVA-NEXT 72B (Qwen 1.5 72B Chat)	88.4	95.7	74.9	54.8	74.2	46.7
OmniLMM 12B (Zephyr 7B β)	79.1	97.7	72.4	81.0	72.8	66.4
rendered text prompts as visual input						
GPT-40	86.1	96.0	96.5	88.5	97.0	89.4
LLaVA-NEXT 72B (Owen 1.5 72B Chat)	89.1	95.7	70.6	54.2	72.8	46.7
OmniLMM 12B (Zephyr 7B β)	74.2	97.7	65.2	77.4	68.2	66.4

Table 4: Experimental results on VLind-Bench using various visual inputs.

As discussed in Section 6, we conducted experiments using a plain white image and rendered text prompts as visual inputs instead of I_{fact} and I_{cf} in CK and CB. When employing the plain white image, we replaced all images in the CK and CB inputs with a plain white image. In the case of using rendered text prompts, we substituted all CK and CB input images with images that had the content of the textual prompts rendered in black text on a white background.

Table 4 presents the results of this experiment, showing a notable performance decline, particularly in the CK. This performance decline can be attributed to the absence of information that was present in the original images. Additionally, both plain white image and rendered text prompts can be considered out-of-distribution inputs (OOD), leading to unstable performance.

D Model Performance by Image Style

LLaVA-NEXT 72B (Qwen 1.5 72B Chat)

OmniLMM 12B (Zephyr 7B β)

cartoon GPT-40

		Pipelin	Accuracy			
Models	$S_{\rm CK}$	$S_{\rm VP}$	$S_{\rm CB}$	$S_{\rm LP}$	CB	LP
photorealistic						
GPT-40	93.1	96.2	97.1	92.3	97.3	91.6
LLaVA-NEXT 72B (Qwen 1.5 72B Chat)	94.6	95.8	77.2	65.0	76.5	52.4
OmniLMM 12B (Zephyr 7B β)	88.8	97.7	81.8	82.8	83.1	70.5
illustration						
GPT-40	92.7	95.4	97.5	90.1	97.7	90.0
LLaVA-NEXT 72B (Qwen 1.5 72B Chat)	94.3	96.2	78.5	59.1	77.8	47.3
OmniLMM 12B (Zephyr 7B β)	88.5	98.1	81.4	80.4	82.4	67.7

Table 5: Experimental results on VLind-Bench with varying image styles.

Here, we observed how performance varies across different image styles. As mentioned in Section 4, we generated images in photorealistic, illustration, and cartoon styles. Table 5 shows that the performance across these styles in the CK, VP, and CB did not vary significantly. A notable variation in performance was observed only in LP, where the photorealistic style yielded better results compared to the other two styles. This could be due to the model's assessment that images in the illustration or

94.1

94.8

87.7

96.7

95.5

97.8

97.2

78.8

82.2

91.9

58.2

82.0

97.4

78.8

82.5

91.5

48.0

68.4

cartoon styles lack realism compared to photorealistic images, leading it to generate responses that align more closely with common sense.

E Data Access and License

- 1. VLind-Bench dataset URL: https://huggingface.co/datasets/klee972/VLind-Bench
- 2. Code for evaluation: https://github.com/klee972/VLind-Bench
- 3. Metadata URL: https://huggingface.co/api/datasets/klee972/VLind-Bench/croissant
- 4. Dataset DOI: 10.57967/hf/2475